

## Mag Vise Magnetic Workholding

# **EEPM**

**Electro-Permanent Magnetic Chuck** 

**ECB** 

**Permanent Magnetic Clamping Block** 


#### **Magnetic Workholding**








19












Electro-Permanent Magnetic Chuck EEPM-V Series Suitable for CNC horizontal machining center	19
Electro-Permanent Magnetic Chuck EEPM-IT Series Suitable for horizontal milling & boring machine on precision machining of divison.	21
Electro-Permanent Magnetic Chuck EEPM-CIT Series Suitable in use for combine with CNC 4 Axis Index Device	23
Electro-Permanent Magnetic Chuck EEPM-CIRA & EEPM-CIR Series Suitable for use on Vertical Lathe, CNC 5 Axis Machining Centeretc	25
Electro-Permanent Magnetic Chuck EEPM-CIRSA & EEPM-CIRS Series Suitable in use for combine with Rotary type Surface Grinding Machine, CNC 5 Axis Machining Center etc.	31
Electro-Permanent Magnetic Chuck-Connection Type EEPM-C Series Suitable for use on large Vertical Lathe, Double Column Machining Center and CNC Machining Centeretc.	37
Custom-Made EEPM Chucks Custom-chucks built to yor specification	43
Electro-Permanent Magnetic Chuck EEPML Series (Custom-made) Used on Linear Guideway high precision or high accuracy long strip workpiece drilling, grinding machiningetc.	45
Electro-Permanent Magnetic Chuck EEPM-PiM Series (Custom-made) Quick Mold Change Systems for Plastic Injection Machine	47
Electro-Magnetic ECM Series Suitable for Automatic Robotic Arm clamping	51
Electro-Permanent Magnetic Chuck EPSM Series Suitable for Automatic Robotic Arm clamping	52
Permanent Magnetic Clamping Block ECB Series Suitable for use on large Vertical Lathe, Double Column Machining Center and CNC Machining Centeretc.	53
Permanent Magnetic Clamping Block ECB-120V12 Series Suitable for use on CNC Horizontal Machining Center.	58







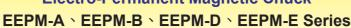








## **Electro-Permanent Magnetic Chuck**



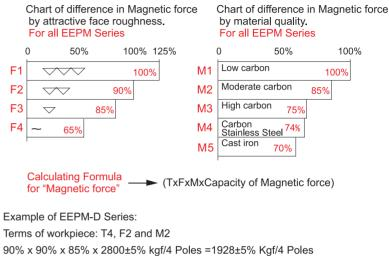


#### Magnetic force of EEPM Chucks

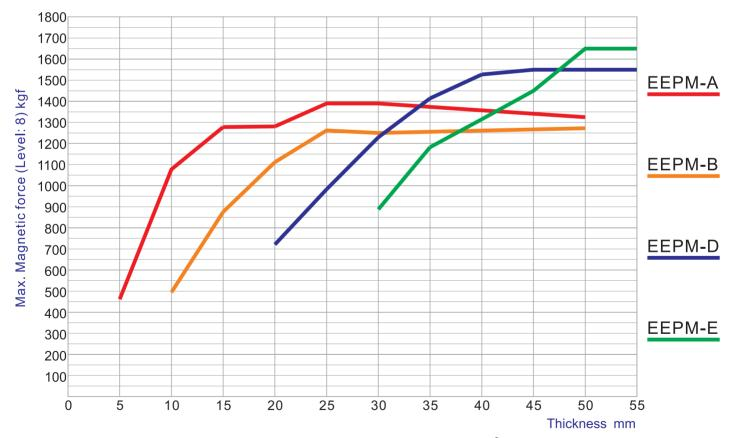
The Magnetic forces will changes depending on the thickness, attractive face roughness and quality of material and clearance between the workpiecec with EEPM Chucks. (See as the graphs as below)

Chart of difference in Magnetic force by thickness

	Thick	ness	Perd	centage of	Magnetic f	orce
	mm	inch	EEPM-A	EEPM-B	EEPM-D	EEPM-E
T1	up 50	up1.97"				100%
T2	45	1.77"			100%	90%
T3	40	1.57"		100%		80%
T4	35	1.38"	100%	100%	90%	70%
T5	30	1.18"	100 /6		80%	55%
T6	25	0.98"			65%	
T7	20	0.79"		90%	45%	
T8	15	0.59"		70%		_
T9	10	0.39"	85%	40%	_	
T10	5	0.20"	35%			



#### Comparison chart of Maximum magnetic forces and workpiece thickness



- 1. Test workpiece: Maximum magnetic force of workpiece of 120X120 mm area
- 2. EEPM-A Series: Flux line: 15mm, Workpiece thickness suggestion: 25mm \$\infty\$ EEPM-B Series: Flux line: 25mm, Workpiece thickness suggestion: 15~50mm EEPM-D Series: Flux line: 40mm, Workpiece thickness suggestion: 30mm 1 EEPM-E Series: Flux line: 50mm, Workpiece thickness suggestion: 40mm ↑

#### **Electro-Permanent Magnetic Chuck** EEPM-A \ EEPM-B \ EEPM-D \ EEPM-E Series

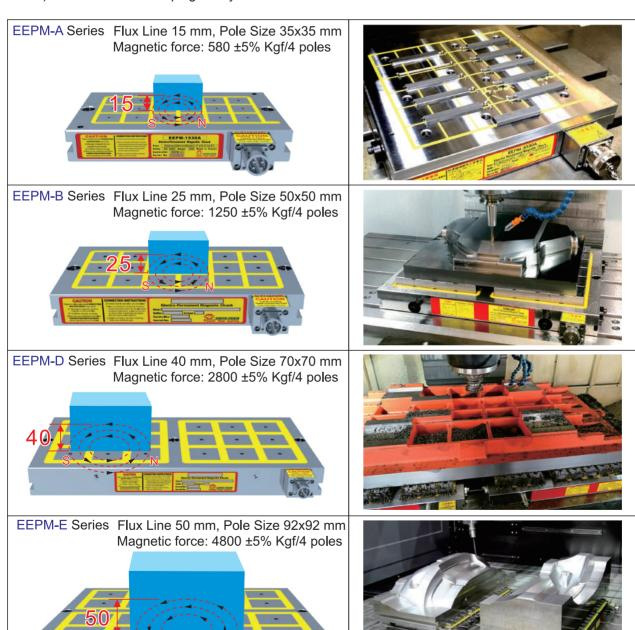
Magnetic Workholding Suitable for CNC Vertical machining center (Can do 5 sides machining)

#### Features:

- 1. 1-2 seconds control for power ON & OFF. No electric power supply required to keep magnetic chuck ON and provides maximized safety in case of power failure. Never get temperatures to affect the accuracy of workpieces.
- 2. With 8 Magnetic levels for different workpiece size and application to avoid sticking the iron chip.
- 3. Capable for 5 sides machining and un-obstructed cutter movement during machining. Allow workpiece machining finished in one cycle, while still achieving best machining accuracy and highly increased working efficiency.
- 4. Easy and convenient to clamp a workpiece, shortens clamping time.
- 5. Minimum size of workpiece required as 4 alternate magnetic square poles and above contacts is necessary for optimum clamping.
- 6. More functions for cooperate with Induction Block and Spring Block. (See the detail of Option Accessories)

#### Specification of poles size & Height of magnetic field (Flux Line):

EEPM Chucks are designed for different mold thickness. Specify the mold to be Large, Medium and Small sizes make 4 poles sizes, bigger pole size with higher flux line. Different pole sizes have different magnetic field height (flux line) to ensure mold clamping safety.





#### **Electro-Permanent Magnetic Chuck EEPM-A Series**



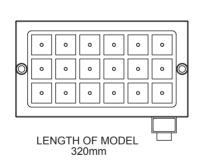
Suitable for CNC Vertical machining center (Can do 5 sides machining)

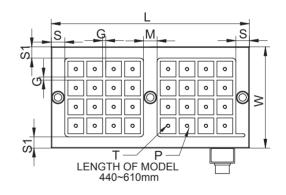


Pole 35X35 mm, Flux Line 15 mm, Magnetic Force 580±5% kgf/4 Poles

#### **Applications:**

- 1. Suitable for thin, small and medium workpiece on light duty machining.
- 2. Suitable for thin, small and medium workpiece of the drilling and finishing machining.
- 3. Minimum size of workpiece required as 4 alternate magnetic square poles and above contacts is necessary for optimum clamping.
- 4. More functions for cooperate with Induction Block and Spring Block. (See the detail of Option Accessories)





Unit:mm

MODELNO			D	IMENSIO	N			PITCH	POLE	NO. OF	Unipolar	TOTAL HOLDING	CHUCK	VOLTAGE	CURRENT	CONTROLLER
MODEL NO.	W	L	S	S1	М	Т	Н	G	Р	POLE	suction kgf ±5%	POWER kgf ±5%	N.W.	(Single Phase)	AMP	(included)
EEPM-1530A	185	320	30.5	26	-					18		2610	23kg		18A	C1
EEPM-2540A	225	440	30	25	30					32		4640	39kg		30A	C1
EEPM-2560A	225	610	31	25	30					48		6960	54kg		26A	C2
EEPM-3030A	310	320	30.5	25.5	-					36		5220	39kg	AC	26A	C1
EEPM-3040A	310	440	30	25.5	30	M6	50	7	35×35	48	145	6960	53kg	220V	25A	C2
EEPM-3060A	310	610	31	25.5	30					72		10440	74kg	480V	31A	C2
EEPM-4040A	435	440	30	25	30					72		10440	75kg		31A	C2
EEPM-4050A	435	525	30.5	25	30					90		13050	90kg		24A	C4
EEPM-4060A	435	610	31	25	30					108		15660	104kg		26A	C4

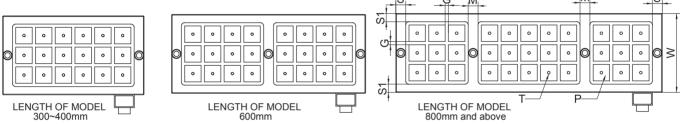
#### **Electro-Permanent Magnetic Chuck EEPM-B Series**

Magnetic Workholding Suitable for CNC Vertical machining center (Can do 5 sides machining)





Pole 50X50 mm, Flux Line 25 mm, Magnetic Force 1250±5% kgf/4 Poles



Unit:mm

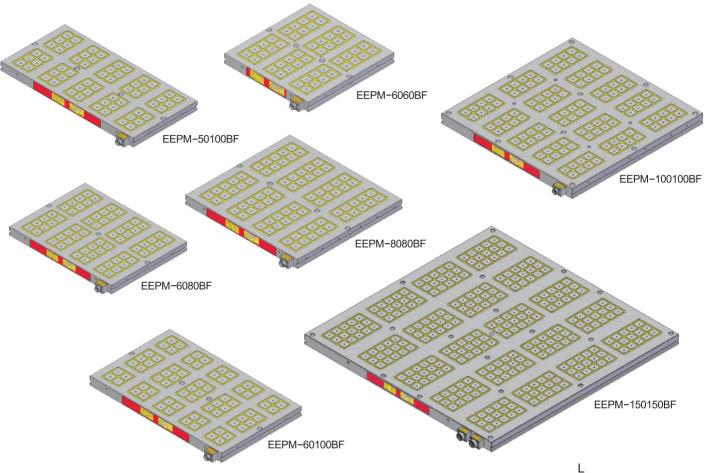
MODEL NO.			DII	MENSIC	N			PITCH	POLE		TOTAL HOLDING		VOLTAGE	CURRENT	CONTROLLER	VOLTAGE	CURRENT	CONTROLLER
WODEL NO.	W	L	S	S1	М	Т	Н	G	Р	POLE	POWER kgf ±5%	N.W.	(Single Phase)	AMP	(included)	(Single Phase)	AMP	(included)
EEPM-2540B	240	430	30	25						18	5600	50kg		18A	C1		16A	C1
EEPM-2560B	240	590	30	25	30					24	7500	69kg		30A	C1		12A	C1
EEPM-2580B	240	810	30	25	30					33	10300	92kg		30A	C1		19A	C1
EEPM-2590B	240	870	30	25	30					36	11200	98kg		18A	C2		18A	C1
EEPM-25100B	240	990	30	25	30					42	13100	111kg		26A	C2		14A	C2
EEPM-3030B	300	310	30	25						16	5000	44kg		20A	C1		8A	C1
EEPM-3040B	300	430	30	25						24	7500	61kg		30A	C1		12A	C1
EEPM-3060B	300	590	30	25	30					32	10000	82kg		30A	C1		20A	C1
EEPM-3080B	300	810	30	25	30					44	13700	116kg		25A	C2		13A	C2
EEPM-3090B	300	870	30	25	30					48	15000	123kg		30A	C2		12A	C2
EEPM-30100B	300	990	30	25	30					56	17500	138kg		35A	C2		19A	C2
EEPM-4040B	420	430	30	25						36	11200	84kg		18A	C2	AC	18A	C1
EEPM-4050B	420	490	30	25		M8	60	10	50×50	42	13100	95kg	AC	26A	C2	380V	14A	C2
EEPM-4060B	420	590	30	25	30	IVIO	00	10	30^30	48	15000	100kg	220V	30A	C2	·	12A	C2
EEPM-4080B	420	810	30	25	30					66	20600	159kg		30A	C2	440V	19A	C2
EEPM-4090B	420	870	30	25	30					72	22500	169kg		18A	C4		18A	C2
EEPM-40100B	420	990	30	25	30					84	26200	193kg		26A	C4		12A	C4
EEPM-5060B	480	590	30	25	30					56	17500	129kg		35A	C2		19A	C2
EEPM-5080B	480	810	30	25	30					77	24000	185kg		30A	C4		13A	C4
EEPM-5090B	480	870	30	25	30					84	26200	196kg		26A	C4		14A	C4
EEPM-50100B	480	990	30	25	30					98	30600	219kg		30A	C4		12A	C4
EEPM-6060B	600	590	30	25	30					72	22500	165kg		18A	C4		18A	C2
EEPM-6080B	600	810	30	25	30					99	30900	215kg		30A	C4		19A	C4
EEPM-6090B	600	870	30	25	30					108	33700	240kg		27A	C4		20A	C4
EEPM-60100B	600	990	30	25	30					126	39300	274kg		32A	C4		21A	C4
EEPM-8080B	755	810	30	25	30					121	37800	271kg		33A	C4		18A	C4



#### **Electro-Permanent Magnetic Chuck EEPM-BF Series**



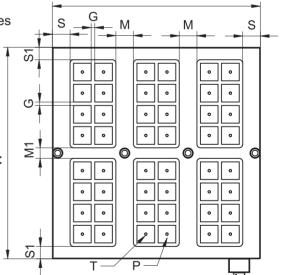
Suitable for CNC Vertical machining center (Can do 5 sides machining)



Pole 50X50 mm, Flux Line 25 mm, Magnetic Force 1250±5% kgf/4 Poles

#### **Applications:**

- 1. Suitable for medium and large workpiece machining.
- 2. Suitable for medium and large double column machining center.
- 3. Make sure the machining quality and security the workpiece dimension of length, width minimum covering required covering 20 poles and thickness must be at least 40mm.
- 4. More functions for cooperate with induction block and spring block. (See the detail of Option Accessories)



U	r	1	it	:	r	Y	1	r	1

																			OTHE.ITHIT
MODEL NO.				DIMI	ENSION				PITCH	POLE	NO. OF	TOTAL HOLDING	сниск	VOLTAGE	CURRENT	CONTROLLER	VOLTAGE	CURRENT	CONTROLLER
WIODEL NO.	W	L	S	S1	М	M1	Т	Н	G	Р	POLE	POWER kgf ±5%	N.W.	(Single Phase)	AMP	(included)	(Single Phase)	AMP	(included)
EEPM-50100BF	480	990	50	30	60	40					60	18750	143kg		31A	C2		18A	C2
EEPM-6060BF	600	590	50	35	50	30					48	15000	196kg		30A	C2		12A	C2
EEPM-6080BF	600	810	55	35	60	30		60			64	20000	246kg		33A	C2	AC	18A	C2
EEPM-60100BF	600	990	50	35	60	40	M8		10	50x50	70	21850	191kg	AC 220V	25A	C4	380V	14A	C2
EEPM-8080BF	755	810	55	42.5	60	50					80	25000	239kg		23A	C4	440V	14A	C4
EEPM-100100BF	1000	1000	55	60	60	65		70			120	37500	469kg		33A	C4		21A	C4
EEPM-150150BF	1500	1500	75	55	100	50	1	70			300	93750	1054ka	ĺ	29A	C12		15A	C12

#### **Electro-Permanent Magnetic Chuck EEPM-D Series**

Magnetic Workholding Suitable for CNC Vertical machining center (Can do 5 sides machining)

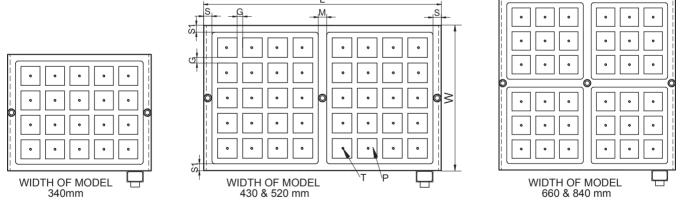




Pole 70X70 mm, Flux Line 40 mm, Magnetic Force 2800±5% kgf/4 Poles

#### **Applications:**

- 1. Suitable for medium and large workpiece on heavy duty machining.
- 2. Suitable for medium and double column machining center.
- 3. Minimum size of workpiece required as 4 alternate magnetic square poles and above contacts is necessary for optimum clamping.
- 4. More functions for cooperate with Induction Block and Spring Block. (See the detail of Option Accessories)



U	nit:	mm
0		

MODELNO			D	MENS	ION			PITCH	POLE	NO. OF	Unipolar	TOTAL HOLDING	СНИСК	VOLTAGE	CURRENT	CONTROLLER	VOLTAGE	CURRENT	CONTROLLER
MODEL NO.	W	L	S	S1	М	Т	Н	G	Р	POLE	suction kgf ±5%	POWER kgf ±5%		(Single Phase)	AMP	(included)	(Single Phase)	AMP	(included)
EEPM-3060D	340	670	30	25	30					18		12600	126kg		24A	C2		25A	C1
EEPM-4050D	430	530	30	25						20		14000	126kg		13A	C2		22A	C1
EEPM-4060D	430	670	30	25	30					24		16800	159kg		24A	C2		29A	C1
EEPM-4080D	430	850	30	25	30					32		22400	202kg		16A	C4	AC	27A	C2
EEPM-5060D	520	670	30	25	30	M10	70	20	70×70	30	700	21000	193kg	AC 220V	19A	C2	380V	17A	C2
EEPM-5080D	520	850	30	25	30					40		28000	244kg		13A	C4	440V	22A	C2
EEPM-6060D	660	670	30	25	30					36		25200	245kg		15A	C4		25A	C2
EEPM-6080D	660	850	30	25	30					48		33600	310kg		24A	C4		29A	C2
EEPM-8080D	840	850	30	25	30					64		44800	395kg		32A	C8		27A	C4



#### **Electro-Permanent Magnetic Chuck EEPM-E Series**



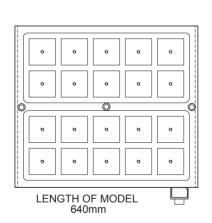
Suitable for CNC Vertical machining center (Can do 5 sides machining)

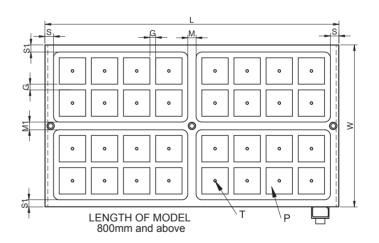


Pole 92X92 mm, Flux Line 50 mm, Magnetic Force 4800±5% kgf/4 Poles

#### **Applications:**

- 1. Suitable for large and high-thickness workpiece
- 2. Minimum size of workpiece required as 4 alternate magnetic square poles and above contacts is necessary for optimum clamping.
- 3. More functions for cooperate with Induction Block and Spring Block. (See the detail of Option Accessories)





Unit:mm

MODEL NO.				DIMEN	NSION				PITCH	POLE	NO. OF	Unipolar suction	TOTAL HOLDING	CHUCK	VOLTAGE	CURRENT	CONTROLLER
WODEL NO.	W	L	S	S1	М	M1	Т	Н	G	Р	POLE	kgf ±5%	POWER kgf ±5%	N.W.	(Single Phase)	AMP	(included)
EEPM-6060E	565	640	30	25		27					20		24000	214kg		24A	C2
EEPM-60100E	565	1025	30	25	29	27					32		38400	343kg	AC	13A	C4
EEPM-60120E	565	1250	30	25	30	27	M10	70	20	92×92	40	1200	48000	418kg	380V	24A	C4
EEPM-8080E	790	800	30	25	28	28	INITO	70	20	92^92	36	1200	43200	374kg		26A	C4
EEPM-80100E	790	1025	30	25	29	28					48		57600	480kg	440V	19A	C4
EEPM-80120E	790	1250	30	25	30	28					60		72000	585kg		15A	C8

#### **Magnetic Workholding**

#### **Option Controller EEPM-C Serise**

Option controller available for control multi-EEPM chuck



- 1. SCR1600 volts/ 70 amps more safety and durability.
- 2. Built-in transformer 220V~480V full voltage is applicable.
- 3. Intelligent Precision IC Chip Modification Program.
- 4. Communication Modbus connection function, can be automated with CNC machine and robot arm.
- 5. Clock rate up to 20Mhz (generally 8 Mhz), sensitive and increased operation reliability.

#### Magnetism level:

Features:

The magnetism is designed with an adjustable function and divided into 8 levels to meet with the client requirements in sizes and applications.

#### Relative magnetic force strength percentage table

Magnetism level	1	2	3	4	5	6	7	8
%	16	28	40	52	64	76	88	100

- a. The maximum magnetic force of cubic pole 50mm square can reach up to 1,250  $\pm$ 5% kgf/100cm<sup>2</sup> (4 poles).
- b. Level 8 represents maximum magnetic force.





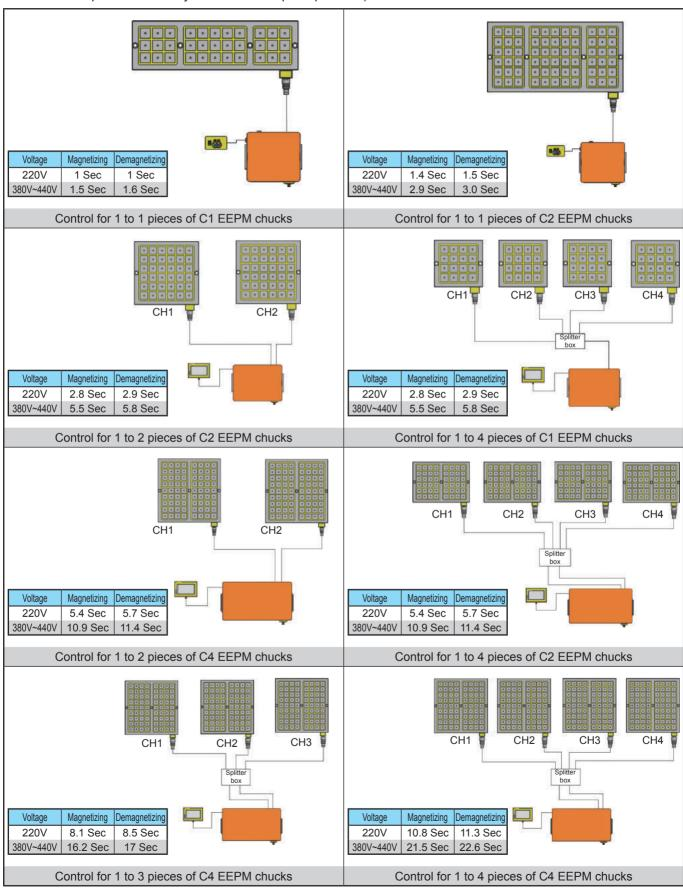


#### **Option Controller EEPM-C Serise**



Option controller available for control multi-EEPM chuck.

Please advice the voltage of EEPM chucks are AC220V or AC380V~AC440V when purchased. (Depending on the controller specification the junction box is option product.)



## **Human Machine Interface controller EEPM-HMI Series**

Magnetic Workholding Suitable for use on EEPM Series of Electro-Permanent Magnetic Chuck.






#### Features:

- 1.HMI touch screen can be set the screen brightness, key sound, language...etc.
- 2. Display the abnormal status, such as the chuck cable unconnected, and instruction the troubleshooting.
- 3. Can detect low voltage abnormal situation, to avoid the insufficient magnetic force situation.

#### **Example description:**

Develop Human Machine Interface touch screen system, feedback operation status from screen page, and the devices could be drive by pre-set program and parameter.






#### **Option Accessories-Induction Block EEPM-IB Series**



Suitable for use on EEPM Series of Electro-Permanent Magnetic Chuck.



#### Features:

- 1. Induction Block EEPM-IB series are use with EEPM chucks, can be increased to more functions on workholding.
- 2. Increased using life of magnetic chuck: We suggest always use induction block to clamp workpieces, due to workpiece will not touch to the surface of chucks it can be keep chucks always be new.
- 3. Convenience and Accuracy: Induction Block are interchanging & consuming accessories, you can machining surface or forming induction blocks for the workpiece required by the machine directly, so the parallelism of induction block will always 100% match to the machine.
- EEPM-IBA Suitable for use on EEPM-A Series Chucks.

Unit:mm

MODEL NO.	NO. OF POLE	W	L	HEIGHT	Р	G
EEPM-IB215A	2	35	77	15	35	7
EEPM-IB315A	3	35	119	15	35	7

EEPM-IBB Suitable for use on EEPM-B Series Chucks.

Unit:mm

MODEL NO.	NO. OF POLE	W	٦	HEIGHT	Р	G
EEPM-IB225B	2	50	110	25	50	10
EEPM-IB325B	3	50	170	25	50	10
MODEL NO.	NO. OF POLE	W	L	HEIGHT	Р	G
MODEL NO. EEPM-IB250B		W 50	L 110	HEIGHT 50	P 50	G 10

EEPM-IBD Suitable for use on EEPM-D Series Chucks.

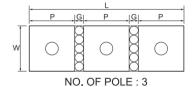
						OHIL.HIH
MODEL NO.	NO. OF POLE	W	L	HEIGHT	Р	G
EEPM-IB225D	2	70	160	25	70	20
EEPM-IB325D	3	70	250	25	70	20

EEPM-IBE Suitable for use on EEPM-E Series Chucks.

Unit:mm

MODEL NO.	NO. OF POLE	W	L	HEIGHT	Р	G
EEPM-IB225E	2	92	204	25	92	20
EEPM-IB325E	3	92	316	25	92	20

# W O OF POLE : 2



Relative magnetic force to height of EEPM-IB:

MODEL NO.	Height	Holding Power (Kgf)								
EEPM-IB215A	15 mm	80 %								
EEPM-IB315A	15 mm	64 %								
MODEL NO.	Height	Holding Power (Kgf)								
EEPM-IB225B	25 mm	82 %								
EEPM-IB325B	25 mm	68 %								
MODEL NO.	Height	Holding Power (Kgf)								
EEPM-IB250B	50 mm	72 %								
EEPM-IB350B	50 mm	58 %								

\*50mm height induction block with lower holding power that suitable for stopping block only.

MODEL NO.	Height	Holding Power (Kgf)
EEPM-IB225D	25 mm	86 %
EEPM-IB325D	25 mm	70 %

MODEL NO.	Height	Holding Power (Kgf)
EEPM-IB225E	25 mm	86 %
EEPM-IB325E	25 mm	70 %

#### Example:

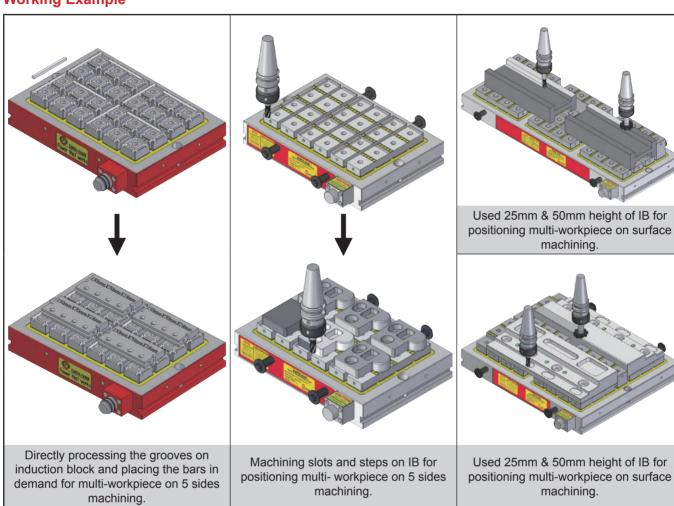
EEPM chuck	Induction Block	Total Holding Power
EEPM-2560B	None	7,500±5% kgf
EEPM-2560B	IB225B x 24pcs	6,150±5% kgf (7,500x82%)

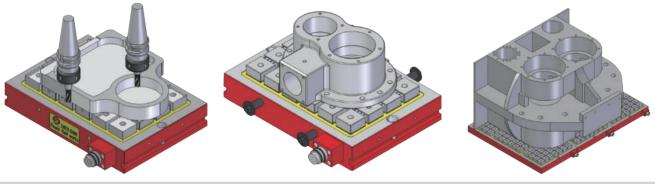
#### **Option Accessories-Induction Block EEPM-IB Series**

Magnetic Workholding Suitable for use on EEPM Series of Electro-Permanent Magnetic Chuck.

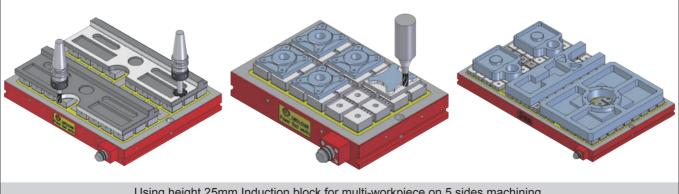


#### **Working Example**





Using height 25mm induction block for irregular workpiece on 5 sides machining.



Using height 25mm Induction block for multi-workpiece on 5 sides machining.

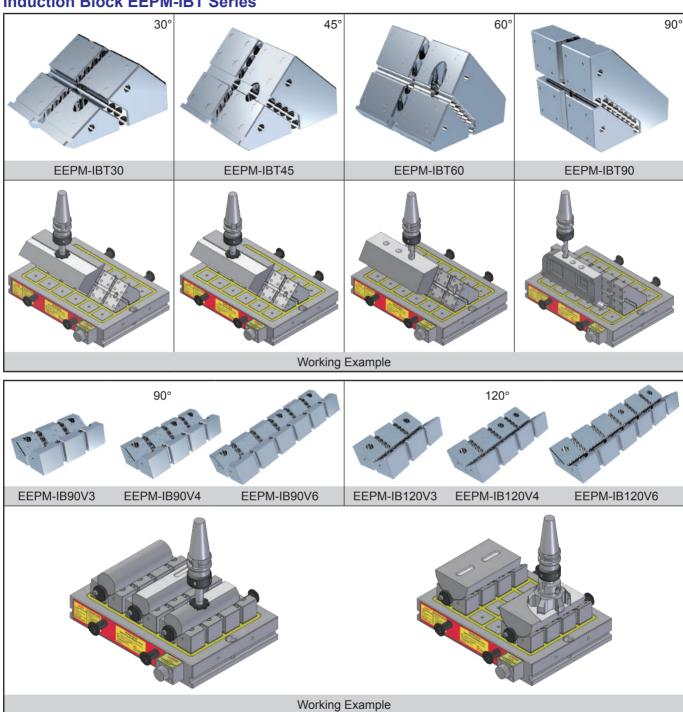


#### **Option Accessories**

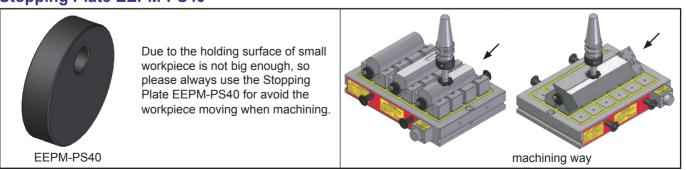


Power that works. Suitable for use on EEPM Series of Electro-Permanent Magnetic Chuck.

#### **Induction Block EEPM-IBT Series**



#### **Stopping Plate EEPM-PS40**



#### **Option Accessories**

Magnetic Workholding Suitable for use on EEPM Series of Electro-Permanent Magnetic Chuck.



#### **Spring Block EEPM-SP Series**

Suitable for clamping on iron cast, irregular form and flexuous workpieces, it will not be out of shape the workpiece after machining. **Features:** 





Fixed Block EEPM-SPF Series

Spring Block EEPM-SP Series

- 1. Suitable for clamping on iron cast, irregular form and flexuous workpieces, it will not be out of shape of the workpiece after machining.
- 2. 3 Fixed Blocks is necessary for each workpiece clamping, it could be makes a basic surface for the workpiece touch to the Spring Blocks.
- 3. Elasticity of EEPM-SP35: Each 2.0 mm for up and down.
- 4. Elasticity of EEPM-SP & EEPM-SP70: Each 2.5 mm for up and down.

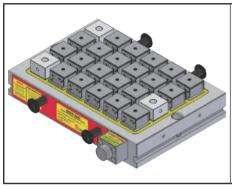
Relative magnetic force to Fixed block and Spring block:

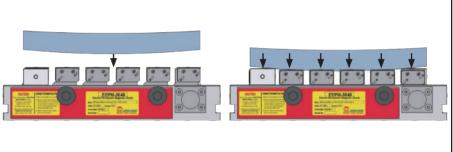
MODEL NO.	Holding Power (Kgf)
Fixed Block	85 %
Spring Block	40 %

MODEL NO.	L	W	Ι	SUITABLE
EEPM-SP35	35	33.6	21	EEPM-A
EEPM-SPF35	35	35	23	Series

MODEL NO.	L	W	Н	SUITABLE
EEPM-SP	48	48	30	EEPM-B
EEPM-SPF	50	50	32.5	Series

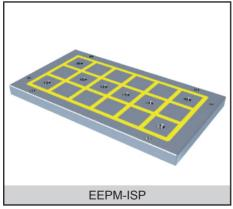
MODEL NO.	L	W	Н	SUITABLE
EEPM-SP70	68	68	30	EEPM-D
EEPM-SPF70	70	70	32.5	Series





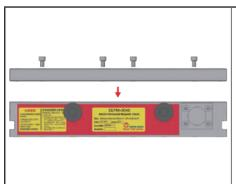
#### **Induction Sub Plate EEPM-ISP Series**

Suitable for quantity of irregular and smaller workpiece. It can be machining multi-workpiece at same time easily.

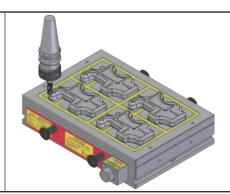


#### Features:

- 1. Suitable for quantity of irregular and smaller workpiece. It can be machining multi-workpiece at same time easily.
- 2. One EEPM chuck can be use several Induction Sub Plate exchangeability for machining different kind of workpiece.
- 3. Operation:Set up the Induction Sub Plates to the EEPM chucks first, then machining forms (Around 1-2mm depth) on ISP to match the workpiece by the machine directly. Start to clamp workpieces for machining.
- 4. Please advise the model No. of EEPM chuck which you want to combine for, when purchased.









#### **Option Accessories**

VER that works. Suitable for use on EEPM Series of Electro-Permanent Magnetic Chuck.



#### Induction block with raise pin structure EEPM-S50T

Suitable for high-carbon steel workpiece





#### Features:

- 1. Since the high-carbon materials, the workpiece might be unable to be instantly released after machining cycle is completed due to residual magnetism.
- 2. The high-carbon steel parts are difficult to remove after the magnetization using induction block with raise pin structure can easily remove the workpiece.






#### Tap of Induction block screw hole EEPM-IBC50

#### Features:


- 1. 1.Put the EEPM-IBC50 into Induction block screw hole, to avoid the iron chip fall in the induction block screw holes when machining, can be save the time for chips clear.
- Maximum temperature is 200 degrees, if without cooling device the surface of EEPM-IBC50 will be damage by high temperature of iron chips.



#### **Induction block guards: EEPM-IBS50**

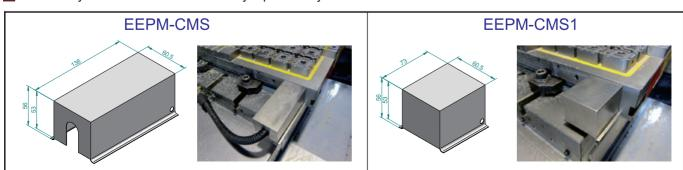
#### Features:

- 1. Put the EEPM-IBS50 into Induction block gap, to avoid the iron chip fall in the induction block gaps when machining, can be save the time for clear.
- 2.Maximum temperature is 200 degrees, if without cooling device the surface of EEPM-IBS50 will be damage by high temperature of iron chips.



#### Cover of Connector Base EEPM-CMS & EEPM-CMS1

Effectively avoid short circuit cause by liquid or objects enter into the wires.



## **Electro-Permanent Magnetic Chuck EEPM Series**

Magnetic Workholding Suitable for CNC Vertical machining center (Can do 5 sides machining)



## Working Example

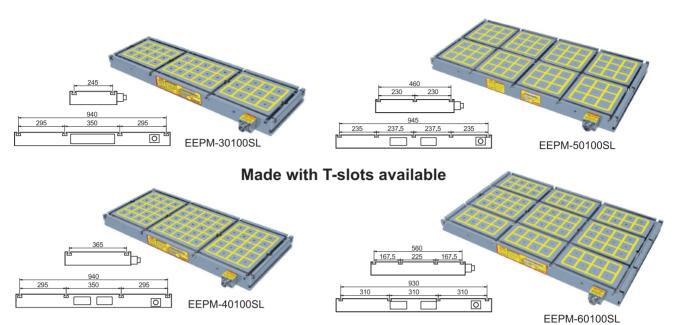




#### **Electro-Permanent Magnetic Chuck EEPM-SL / TA Series**

Suitable for all size of workpiece, can be use together with mechanical clamping tools.






With multi-functions of machine table, clamping plate and magnetic chuck

Unit:mm

					,	1 01		_					
MODEL NO.	DIMENSION L×W×H	PITCH	POLE	NO. OF POLE		TOTAL HOLDING POWER kgf ±5%	CHUCK N.W.	VOLTAGE (Single Phase)	CURRENT AMP	CONTROLLER (included)	VOLTAGE (Single Phase)	CURRENT AMP	CONTROLLER (included)
EEPM-30100SL	990×300×70	10	50×50	39	13	12100	160kg		24A	C2	AC	16A	C2
EEPM-40100SL	990×420×70	10	50×50	65		20300	225kg	AC	30A	C2	380V	13A	C2
EEPM-50100SL	990×500×70	10	50×50	72		22500	260kg	220V	14A	C4	₹	14A	C2
EEPM-60100SL	990×600×70	10	50×50	84	→ 23 →	26200	320kg		22A	C4	440V	9A	C4

Custom-made is available.

Suitable for big size of workpiece only, use together with mechanical clamping tool for heavy duty machining.



Lower price for big size of workpiece only.

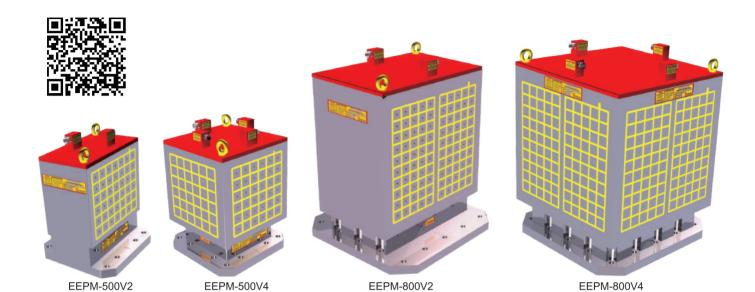
Unit:mm

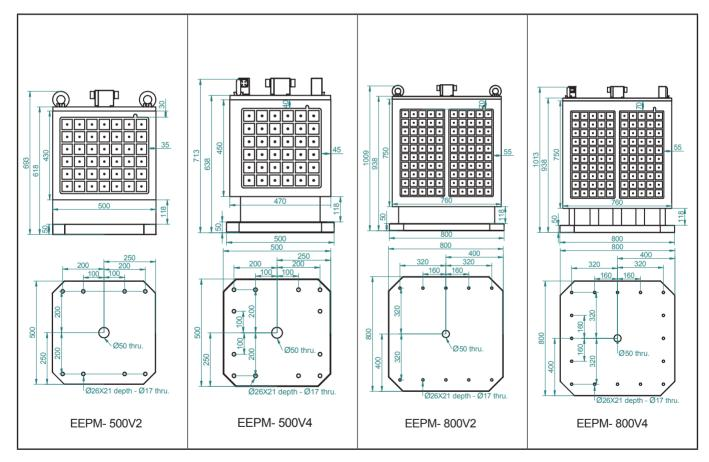
			_	о о р.		J.5 J.=J	o		<i>J</i> .					
	MODEL NO.	DIMENSION L×W×H	PITCH	POLE	NO. OF POLE		TOTAL HOLDING POWER kgf ±5%	CHUCK N.W.	VOLTAGE (Single Phase)	CURRENT AMP	CONTROLLER (included)	VOLTAGE (Single Phase)	CURRENT AMP	CONTROLLER (included)
	EEPM-3040TA	420×300×70	10	50×50	15	_13_	4600	50kg		17A	C1	AC	14A	C1
ı	EEPM-4050TA	530×440×70	10	50×50	30		9300	80kg	AC	33A	C1	380V	16A	C1
	EEPM-5080TA	790×530×70	10	50×50	60		18700	180kg	220V	32A	C2	₹	14A	C2
1	EEPM-60100TA	990×600×70	10	50×50	72	- 23 -	22500	240kg		23A	C4	440V	13A	C2

## **Magnetic Workholding**

## **Electro-Permanent Magnetic Chuck EEPM-V Series**

Suitable for CNC horizontal machining center





Offit.ffif	

MODEL NO.	DIMENSION	PITCH	POLE	NO. OF POLE	TOTAL HOLDING POWER kgf ±5%	CHUCK N.W.	VOLTAGE (Single Phase)	CURRENT AMP	CONTROLLER (included)	VOLTAGE (Single Phase)	CURRENT AMP	CONTROLLER (included)
EEPM-500V2	430×500	10	50×50	42×2	13100	480kg		30A	C2	AC	14A	C2
EEPM-500V4	450×470	10	50×50	36×4	11200	510kg	AC	20A	C2	380V	13A	C1
EEPM-800V2	750×760	10	50×50	100×2	31200	760kg	220V	22A	C4	₹	10A	C4
EEPM-800V4	750×760	10	50×50	100×4	31200	810kg		22A	C4	440V	10A	C4



#### **Electro-Permanent Magnetic Chuck EEPM-V Series**

Suitable for CNC horizontal machining center




#### Features:


- 1. Super power magnetic force 1250kgf/100cm2 ±5%. (4 Poles)
- 2. Control each working face for ON and OFF, so it can be load and unload the workpiece on each working face. 3~10 seconds control for power ON and OFF.
- 3. Each EEPM-V type can be clamp multi-workpiece machining, instead of multi-pallet exchange.
- 4. Can do 5 sides machining, un-obstructed movement of cutters during machining. One cycle to finish a workpiece, helps in achieving best machining accuracy and increases efficiency a lot.

#### **Applications:**


- 1. Suitable for CNC horizontal machining center.
- 2. EEPM-V2 with 2 working faces suitable for bigger workpiece. EEPM-V4 with 4 working faces suitable for medium workpiece.
- 3. More functions for cooperate with Induction Block and Spring Block. (See the detail of Option Accessories)

#### **Working Example**









# Mag Vise Magnetic Workholding

#### **Electro-Permanent Magnetic Index Table EEPM-IT Series**

Suitable for horizontal milling & boring machine on precision machining of divison.





Traditional Milling Machine can do 5 sides machining too. PATENT NO.350429

#### Features:

- 1. We changed traditional clamping way of Index Table. Made with Electro-Permanent Magnetic Chuck, can do 5 side machining, without any obstructed movement of cutters during machining.
- 2. Super magnetic force 1250kgf/100cm<sup>2</sup>±5%.
- 3. Structure of Electro-Permanent Magnetic Chuck, 3~10 seconds control for power ON & OFF.

  No electric power supply required to keep the chuck ON. So no electric cable disturbed, can be turning freely.
- 4. Magnetic power adjustable.
- 5. Pneumatic system to rotate and fix the table, Easy and convenient to operate.
- 6. Heavy Duty construction, built of FC35 cast iron. Suitable for heavy duty machining.

#### Applications:

- 1. Suitable for horizontal milling, boring machine on precision machining of division.
- 2. More functions for cooperate with Induction Block and Spring Block. (See the detail of Option Accessories)


Unit:mm

MODE	EL NO.	EEPM-300IT	EEPM-470IT	EEPM-600IT	EEPM-800IT				
L>	( W	300×300	470×470	600×600	800×800				
HEI	GHT	193	187	226	302				
DRIVING	FLOATATION	Air Pressure 5~8 kg/cm <sup>2</sup>							
DRIVING	REVOLVING		Manual						
MAX. LOAD WEIGHT	VERTICAL IN THEOR	1200kg	2400kg	3400kg	4500kg				
ALLOWABLE I	LOAD WEIGHT	500kg	1000kg	2000kg	3000kg				
TABLE R	OTATION		Clockwise &	anticlockwise					
DIVI	SION	Standard 24T~15° Option 72T~5°	Standard /21~5° / Ontion 3601~1°						
NET WEIGHT		104kg	223kg	453kg	983kg				
DIMENTIO	N OF POLE	50×50							
NO. OI	FPOLE	16	48	72	144				
TOTAL HOLDING	POWER kgf ±5%	5000	15000	22500	45000				
VOLTAGE (	(Single Phase)		AC 2	220V					
CURRE	NT (AMP)	15A	23A	23A	18A				
CONTROLL	ER (included)	C1	C2	C4	C8				
VOLTAGE (	(Single Phase)		AC 380	V~440V					
CURRE	NT (AMP)	13A	10A	18A	18A				
CONTROLL	ER (included)	C1	C2	C2	C4				



#### **Electro-Permanent Magnetic Index Table EEPM-IT Series**

Suitable for horizontal milling & boring machine on precision machining of divison.



單位:mm

MODE	MODEL NO.		EEPM-470IT	EEPM-600IT	EEPM-800IT				
SQUARENES	SS OF TABLE	0.01	0.015	0.02	0.02				
REPEAT ROTATION		0.01	0.01	0.015	0.015				
PARALLELISM OF TABLE		0.01 0.015 0.02		0.02	0.02				
BASIC SIDE S	BASIC SIDE SQUARENESS		0.015 0.015 0.02		0.02				
DIVISION DIVIDING 4		±2"							
(SECOND)			±3"						

#### **Working Example**

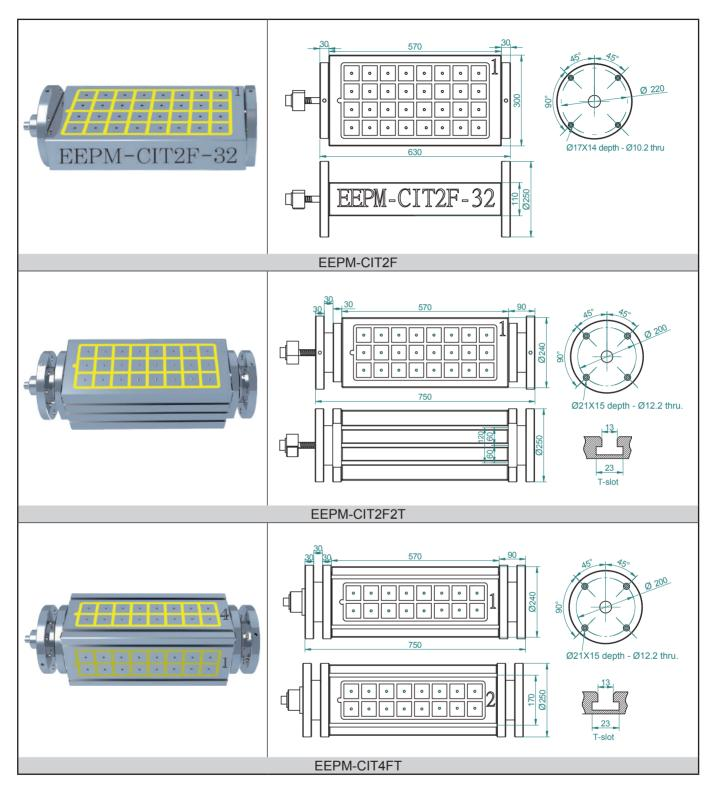


#### **Magnetic Workholding**

#### **Electro-Permanent Magnetic Chuck EEPM-CIT Series**



Suitable in use for combine with CNC 4 Axis Index Device



Unit:mm

MODEL NO.	DIMENSION	PITCH	POLE	NO. OF POLE	TOTAL HOLDING POWER kgf ±5%	CHUCK N.W.	VOLTAGE (Single Phase)	CURRENT AMP	CONTROLLER (included)	VOLTAGE (Single Phase)	CURRENT AMP	CONTROLLER (included)
EEPM-CIT2F	300×570	10	50×50	32×2	10000	141kg		30A	C2-2C1	AC	C2-2C1	C2
EEPM-CIT2F2T	240×570	10	50×50	24×2	7500	228kg	AC 220V	23A	C2-2C1	380V ≀	C2-2C1	C2
EEPM-CIT4FT	240×570	10	50×50	16×4	5000	219kg		20A	C4-4C1	440V	C4-4C1	C4



#### **Electro-Permanent Magnetic Chuck EEPM-CIT Series**



Suitable in use for combine with CNC 4 Axis Index Device


#### Features:

- 1. Super power magnetic force 1250kgf/100cm2 ±5%. (4 Poles)
- 2. Control each working face for ON and OFF, so it can be load and unload the workpiece on each working face. 3 seconds control for power ON and OFF.
- 3. EEPM-CIT2F with 2 magnetic working face, can be clamp 2 workpiece for machining. Suitable for bigger workpiece machining.
- 4. EEPM-CIT2F2T with 2 magnetic working face and 2 T-slot working face, can be clamp both of magnetic and non-magnetic material of workpiece machining. Suitable for smaller workpiece machining.
- 5. EEPM-CIT4FT with 4 magnetic working face and T-slots available. Suitable for smaller workpiece machining.
- 6. Without any obstructed movement of cutters during machining. Can be use all the functions of CNC 4 Axis Index Device completely.

#### **Applications:**


- 1. Suitable in use for combine with CNC 4 Axis Index Device.
- 2. Minimum size of workpiece required as 4 alternate magnetic square poles and above is necessary for optimum clamping.

#### **Working Example**









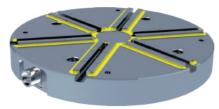



#### **Electro-Permanent Magnetic Chuck EEPM-CIR Series**



Magnetic Workholding Suitable for use on Vertical Lathe, CNC 5 Axis Machining Center ...etc.



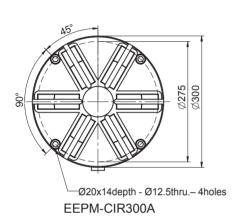


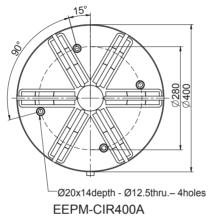


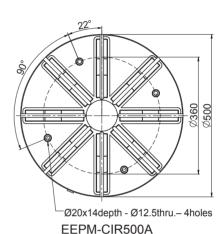
EEPM-CIR300A

EEPM-CIR400A

EEPM-CIR500A







#### Features:

- 1. Round type and radiate magnetic poles, suitable for clamping round type and any form of workpiece machining.
- 2. Workpieces can be touch to all poles of Magnetic Chuck, super power magnetic force as minimum of 300Kgf (0.30tons) ±5% and maximum of 2375Kgf (2.38 tons)±5%, it depends on size of workpiece and magnetic chuck. (Please refer to the spec. list)
- 3. 1 ~ 10 seconds control for power ON & OFF. No electric power supply required to keep the magnetic chuck ON, cable can be taken off for turning chuck freely while machining.
- 4. Un-obstructed movement of cutters during machining, the really functions of 5 side machining on workholding.
- 5. Design of Electric-Permanent, never gets temperature to effect the accuracy of workpieces.

#### **Applications:**

- 1. Suitable in use for combine with Vertical Lathe, CNC 5 Axis Index Device, CNC 5 Axis Machining Center ...etc.
- 2. Minimum dimension of workpiece required as: EEPM-CIR300- φ 300mm; EEPM-CIR400- φ 360mm; EEPM-CIR 500- φ 500mm or same dimensions of any other forms of workpiece.
- 3. More functions for cooperate with induction plate, can do positioning on workholding.

#### Panted Patent No:M358689

Unit:mm

MODEL NO.	D	IMENSIO	N	NO. OF	T-slot	MAGNETIC FORCE	CE CHUCK VOLTAGE N.W. (Single Phase		CURRENT	CONTROLLER
MODEL NO.	OD	ID	HEIGHT	POLE	1-5101	1-SIOL WAGNETIC FORCE		(Single Phase)	AMP	(included)
EEPM-CIR300A	φ300	0	55	6	**************************************	1600kgf±5%	30kg	AC	7A	C1
EEPM-CIR400A	φ400	0	55	6		2480kgf±5%	55kg	220V	18A	C1
EEPM-CIR500A	φ500	0	55	8	19	4400kgf±5%	85kg	440V	22A	C1




## **Electro-Permanent Magnetic Chuck EEPM-CIR Series**



Suitable for use on Vertical Lathe, CNC 5 Axis Machining Center ...etc.

Patent Protected violators will be prosecuted: Patented Taiwan M358689



#### Panted Patent No:M358689

Unit:mm

Panieu Paleni N	0.101330	009											Unit.min
MODEL NO.	D	IMENSIOI	N	NO. OF	T-slot	MAGNETIC FORCE	CHUCK	VOLTAGE		CONTROLLER			CONTROLLER
MODEL NO.	OD	ID	HEIGHT	POLE	1 0101	W/ CONETION ONCE	N.W.	(Single Phase)	AMP	(included)	(Single Phase)	AMP	(included)
EEPM-CIR500	φ500	0	70	12/4		6650kgf±5%	104kg		35A	C1		15A	C1
EEPM-CIR600	φ600	0	70	12/4		9500kgf±5%	148kg		23A	C2		15A	C2
EEPM-CIR800	Φ800	φ250	85	16		15200kgf±5%	302kg		30A	C2		28A	C2
EEPM-CIR1000	φ1000	φ250	85	16		19000kgf±5%	471kg		24A	C4		20A	C4
EEPM-CIR1250	φ1260	φ500	110	24	-11-	28500kgf±5%	828kg		33A	C4	AC	18A	C4
EEPM-CIR1500	φ1520	φ500	120	24		39900kgf±5%	1325kg	AC 220V	24A	C8	380V	25A	C8
EEPM-CIR1600	φ1630	φ500	120	24	<del>  19  </del>	45600kgf±5%	1507kg		24A	C8	440V	20A	C8
EEPM-CIR1800	φ1820	Φ800	120	36		59850kgf±5%	2290kg		33A	C8		28A	C8
EEPM-CIR2000	φ2050	φ1000	130	36		59850kgf±5%	2490kg		33A	C8		28A	C8
EEPM-CIR2600													
EEPM-CIR3000													

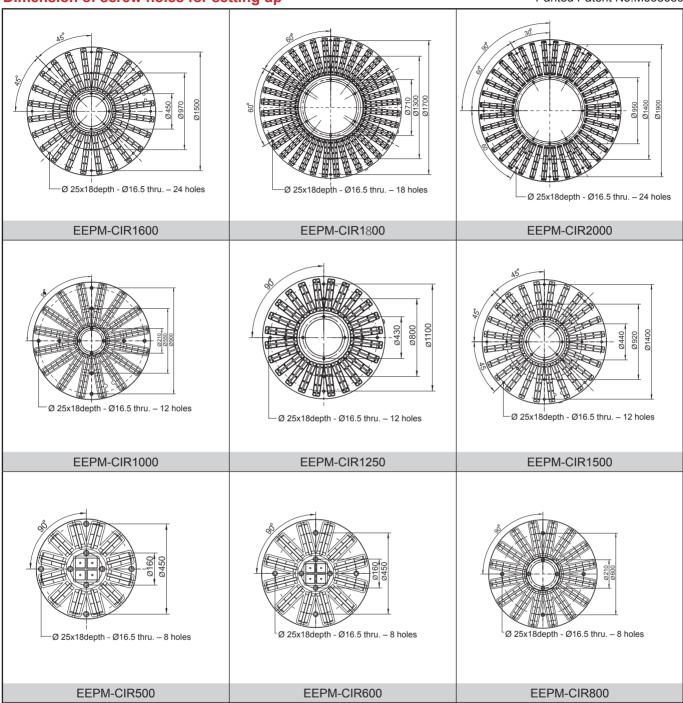
#### **Electro-Permanent Magnetic Chuck EEPM-CIR Series**

Magnetic Workholding Suitable for use on Vertical Lathe, CNC 5 Axis Machining Center ...etc.



#### Dimension of screw holes for setting up

Panted Patent No:M358689



#### Features:

- 1. Round type and radiate magnetic poles, suitable for clamping round type and any form of workpiece machining.
- 2. Workpieces can be touch to all poles of Magnetic Chuck, super power magnetic force as minimum of 1340Kgf (I.34tons) ±5% and maximum of 60,400Kgf (60 tons)±5%, it depends on size of workpiece and magnetic chuck. (Please refer to the spec. list)
- 3. 1~10 seconds control for power ON & OFF. No electric power supply required to keep the magnetic chuck ON, cable can be taken off for turning chuck freely while machining.
- 4. Un-obstructed movement of cutters during machining, the really functions of 5 side machining on workholding.
- 5. Design of Electric-Permanent, never gets temperature to effect the accuracy of workpieces.



#### **Electro-Permanent Magnetic Chuck EEPM-CIR Series**

Suitable for use on Vertical Lathe, CNC 5 Axis Machining Center ...etc.



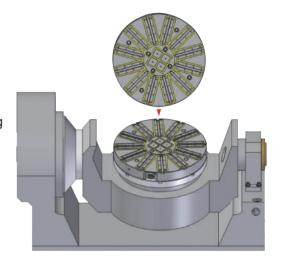
Unit:mm

#### **Applications:**

- 1 .Suitable in use for combine with Vertical Lathe, CNC 5 Axis Index Device, CNC 5 Axis Machining Center ...etc.
- 2. Minimum dimension of workpiece required as:

EEPM-CIR500- $\phi$ 300mm ; EEPM-CIR600- $\phi$ 360mm EEPM-CIR800- $\phi$ 500mm ; EEPM-CIR1000- $\phi$ 500mm EEPM-CIR1250- φ850mm ; EEPM-CIR1500- φ850mm EEPM-CIR1600- φ 1200mm; EEPM-CIR1800- φ 1200mm or same dimensions of any other forms of workpiece.

3. More functions for cooperate with induction plate, can do positioning on workholding.



#### **Option Accessories-Induction Block**

#### Features:

- 1. Induction Block EEPM-CIRIB series are use for EEPM-CIR chucks, can do many more functions on workholding.
- 2. Convenience and Accuracy: Induction Block are interchanging & consuming accessories, you can machining surface or forming induction blocks for the workpiece required by the machine directly, so the parallelism of induction block will always 100% match to the machine.



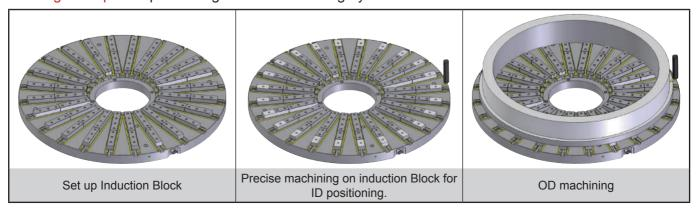
				OTHE.THIT
INDUCTION BLOCK	L	W	Н	SUITABLE
EEPM-CIRIB96A	96	35	15	EEPM-CIR300A
EEPM-CIRIB145A	145	35	15	EEPM-CIR400A
EEPM-CIRIB181A	181	35	15	EEPM-CIR500A

Unit:mm

INDUCTION BLOCK SUITABLE W Н EEPM-CIR500 120 50 20 170 50 20 EEPM-CIR600 245 50 20 EEPM-CIR800 335 50 20 EEPM-CIR1000

EEPM-CIRIB120 EEPM-CIRIB170 EEPM-CIRIB245 EEPM-CIRIB335 EEPM-CIRIB220 220 50 20 EEPM-CIR500 EEPM-CIRIB270 270 50 20 EEPM-CIR600

#### Working Example: ID positioning and OD machining by Induction Block.



#### **Magnetic Workholding**

#### **Electro-Permanent Magnetic Chuck EEPM-CIR Series**



Suitable for use on Vertical Lathe, CNC 5 Axis Machining Center ...etc.

#### T Fixed Slide Block



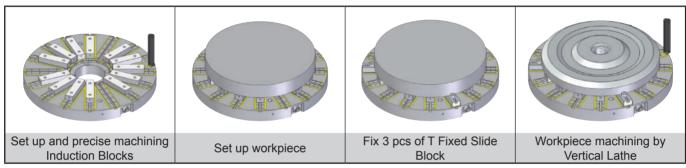
#### **Features:**

- 1. T-fixed slide block can do base points for workpiece positioning.
- 2. Due to the holding surface of small workpiece is not big enough, so please always use the T fixed slide Block to avoid the workpiece moving when machining.

MODEL NO	L	W	Н	SUITABLE
EEPM-15T	77	35	15	EEPM-CIRA Series
EEPM-20T	120	50	20	EEPM-CIR Series

**EEPM-T Series** 


#### Working Example: Vertical Lathe machining by Induction Block with T Fixed slide Block



#### Spring Block > Fixed Block



Spring Block EEPM-SP Series



Fixed Block EEPM-SPF Series

#### Features:

EEPM-SPF

- 1. Suitable for clamping on iron cast and flexuous workpieces, it will not be out of shape of the workpiece after machining.
- 2. 3 Fixed Blocks is necessary for each workpiece clamping, it could be makes a basic surface for the workpiece touch to the Spring Blocks.
- 3. Elasticity of EEPM-SP35:Each 2.0 mm for up and down.
- 4. Elasticity of EEPM-SP:Each 2.5 mm for up and down.

32.5

MODELINO	_			OOTHABLE
EEPM-SP35	35	33.6	21	EEPM-CIRA
EEPM-SPF35	35	35	23	Series
				Unit:mm
MODEL NO	L	W	Н	SUITABLE
EEPM-SP	48	48	30	EEPM-CIR


MODEL NO L W H

#### **Electrical Slip Rings; Rotary union**

#### Features:

For Magnetization/Demagnetization connection, installed in the center of the rear of the EEPM Chuck can be turning freely while machining.

Model No.	Conduction	RPM
EEPM-RUC	Precious metal	0~3000 RPM
EEPM-V5F	Mercury	0 ~ 1200 RPM



Series

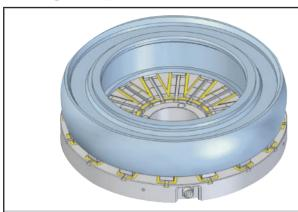
Unit:mm

#### **EElectro-Permanent Magnetic Chuck EEPM-CIR Series**

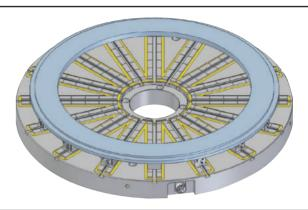


Suitable for use on Vertical Lathe, CNC 5 Axis Machining Center ...etc.

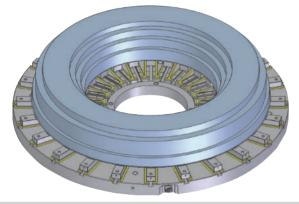
#### **Working Example**




Round type workpiece for surface, ID and OD machining by Induction Block.



Irregular and thin workpiece for ID and OD machining by Spring Block.



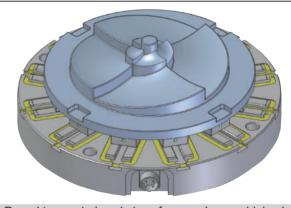
Round type workpiece positioning by OD for ID machining by Induction Block.



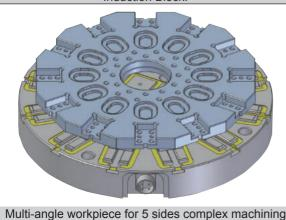
Round type workpiece positioning by ID for OD machining by Induction Block.



Round type spiral workpiece for complex machining by Induction Block.



Round type spiral workpiece for complex machining by Induction Block.



by Induction Block


Round type gear workpiece for 5 sides complex machining by Induction Block.


## **Mag Vise Magnetic Workholding**


#### **Electro-Permanent Magnetic Chuck EEPM-CIRS Series**


Suitable in use for combine with Rotary type Surface Grinding Machine, CNC 5 Axis Machining Center ... etc.














EEPM-CIRS600A

EEPM-CIRS550A

EEPM-CIRS500A


EEPM-CIRS450A


EEPM-CIRS400A











EEPM-CIRS150A

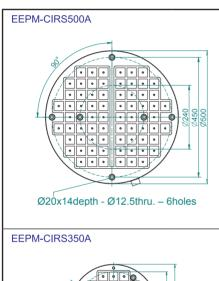
EEPM-CIRS200A

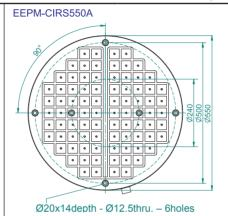
EEPM-CIRS250A

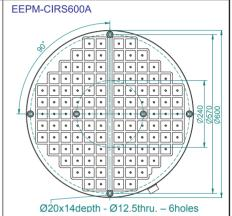
EEPM-CIRS300A

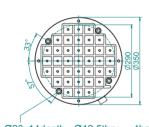
EEPM-CIRS350A

#### Dimension of screw holes for setting up



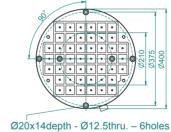




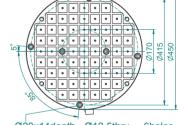




EEPM-CIRS400A

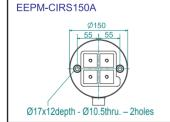


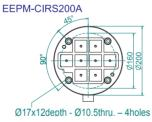
EEPM-CIRS450A

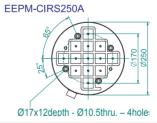


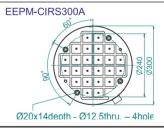
Ø20x14depth - Ø12.5thru. - 4holes

Ø20x14depth - Ø12.5thru. - 6holes










MODEL NO	DIME	NSION	PITCH	POLE	NO. OF	CHUCK	VOLTAGE	CURRENT	CONTROLLER
MODEL NO	D	HEIGHT	FIICH	POLE	POLE	N.W.	(Single Phase)	AMP	(included)
EEPM-CIRS150A	$\phi$ 150	50	7		4	6kg		20A	C1
EEPM-CIRS200A	$\phi$ 200	50	7		8	11kg		10A	C1
EEPM-CIRS250A	$\phi$ 250	50	7		13	17kg	AC 220V	25A	C1
EEPM-CIRS300A	$\phi$ 300	50	7		24	25kg		10A	C1
EEPM-CIRS350A	$\phi$ 350	50	7	35×35	37	34kg		26A	C1
EEPM-CIRS400A	$\phi$ 400	50	7	35^35	46	44kg	480V	14A	C2
EEPM-CIRS450A	$\phi$ 450	50	7		67	55kg		21A	C2
EEPM-CIRS500A	$\phi$ 500	50	7		70	69kg		26A	C2
EEPM-CIRS550A	$\phi$ 550	50	7		84	83kg		15A	C4
EEPM-CIRS600A	$\phi$ 600	50	7		114	99kg		23A	C4




#### **Electro-Permanent Magnetic Chuck EEPM-CIRS Series**

**EARTH-CHAIN** Suitable in use for combine with Rotary type Surface Grinding Machine, CNC 5 Axis Machining Center ... etc.

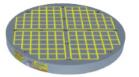









EEPM-CIRS1000



EEPM-CIRS900



EEPM-CIRS800








EEPM-CIRS300



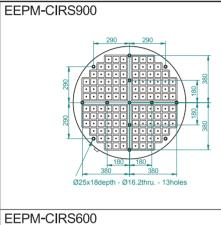


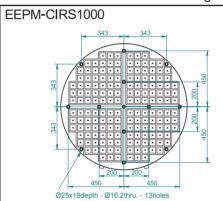
EEPM-CIRS600

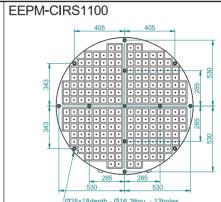


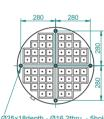
EEPM-CIRS700

#### Dimension of screw holes for setting up



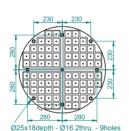




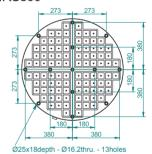


Ø25x18depth - Ø16.2thru. - 5holes

EEPM-CIRS700



EEPM-CIRS800



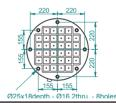
EEPM-CIRS200



EEPM-CIRS300



EEPM-CIRS500



Unit:mm

MODEL NO	DIME	NSION	PITCH	POLE	NO. OF	CHUCK	VOLTAGE	CURRENT	CONTROLLER	VOLTAGE	CURRENT	CONTROLLER
MODEL NO	D	HEIGHT	PIICH	POLE	POLE	N.W.	(Single Phase)	AMP	(included)	(Single Phase)	AMP	(included)
EEPM-CIRS200	φ203	70	10		4	16kg		15A	C1	AC 380V		
EEPM-CIRS300	φ320	70	10		12	35kg		20A	C1		5A	C1
EEPM-CIRS500	φ500	70	10	50×50	32	97kg		30A	C1		15A	C1
EEPM-CIRS600	φ620	70	10		52	150kg	AC 220V	21A	C2		22A	C2
EEPM-CIRS700	φ720	70	10		76	191kg		21A	C4		10A	C4
EEPM-CIRS800	φ820	70	10		96	262kg	2201	23A	C4	440V	9A	C4
EEPM-CIRS900	$\phi$ 900	80	10		120	362kg		33A	C4		18A	C4
EEPM-CIRS1000	φ1020	80	10		164	464kg		29A	C8		27A	C8
EEPM-CIRS1100	φ1106	80	10		204	546kg		28A	C8		11A	C8

#### **Magnetic Workholding**

#### **Electro-Permanent Magnetic Chuck EEPM-CIRS Series**

Suitable in use for combine with Rotary type Surface Grinding Machine, CNC 5 Axis Machining Center ... etc.



#### Features:

- 1. 1~10 seconds control for power ON & OFF. No electric power supply required to keep the magnetic chuck ON, cable can be taken off for turning chuck freely while machining.
- 2. Un-obstructed movement of cutters during machining, the really functions of 5 side machining on workholding.

#### Applications:

- 1. EEPM-CIRSA: Suitable for thin & small workpiece.(Pole Size 35X35 mm, Magnetic Force 580 kgf/4 Poles).
- 2. EEPM-CIRS: Suitable for thin & medium workpiece.(Pole Size 50X50 mm, Magnetic Force 1250 kgf/4 Poles).
- 3. Minimum size of workpiece required as 4 alternate magnetic square poles and above contacts is necessary for optimum clamping.
- 4. More functions for cooperate with Induction Block and Spring Block. (See the detail of Option Accessories)

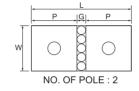


#### Option Accessories-Induction Block EEPM-IB Series

EEPM-IBA Suitable for use on EEPM-CIRSA Series Chucks.

Unit:m

MODEL NO.	NO. OF POLE	W	L	HEIGHT	Р	G
EEPM-IB215A	2	35	77	15	35	7
EEPM-IB315A	3	35	119	15	35	7

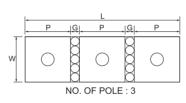





EEPM-IBB Suitable for use on EEPM-CIRS Series Chucks.

Unit:mn

MODEL NO.	NO. OF POLE	W	L	HEIGHT	Р	G
EEPM-IB225B	2	50	110	25	50	10
EEPM-IB325B	3	50	170	25	50	10





Relative magnetic force and EEPM-IB percentage table

MODEL NO.	Holding Power (Kgf)		
EEPM-IB215A	80 %		
EEPM-IB315A	64 %		

MODEL NO.	Holding Power (Kgf)
EEPM-IB225B	82 %
EEPM-IB325B	68 %

#### Example:

EEPM chuck	Induction Block	Total Holding Power
EEPM-CIRS500	None	10,000±5% kgf
EEPM-CIRS500	IB225B x 32pcs	8200±5% kgf (10,000x82%)

#### Option Accessories-Sping Block EEPM-SP Series

Suitable for clamping on iron cast, irregular form and flexuous workpieces, it will not be out of shape the workpiece after machining.



Fixed Block EEPM-SPF Series



Spring Block EEPM-SP Series

#### Features:

- Suitable for clamping on iron cast, irregular form and flexuous workpieces, it will not be out of shape of the workpiece after machining.
- 2. 3 Fixed Blocks is necessary for each workpiece clamping, it could be makes a basic surface for the workpiece touch to the Spring Blocks.
- 3. Elasticity of EEPM-SP35:Each 2.0 mm for up and down.
- 4. Elasticity of EEPM-SP :Each 2.5 mm for up and down.

				OTHE.ITHIT
MODEL NO.	L	W	Н	SUITABLE
EEPM-SP35	35	33.6	21	EEPM-CIRSA
EEPM-SPF35	35	35	23	Series

				Unit:mm
MODEL NO.	L	W	Н	SUITABLE
EEPM-SP	48	48	30	EEPM-CIRS
EEPM-SPF	50	50	32.5	Series

Relative magnetic force to Fixed block and Spring block:

MODEL NO.	Holding Power (Kgf)		
Fixed Block	85 %		
Spring Block	40 %		



#### **Electro-Permanent Magnetic Chuck EEPM-CIRS Series**

EARTH-CHAIN Suitable in use for combine with Rotary type Surface Grinding Machine, CNC 5 Axis Machining Center ... etc.




#### **Electrical Slip Rings; Rotary union**

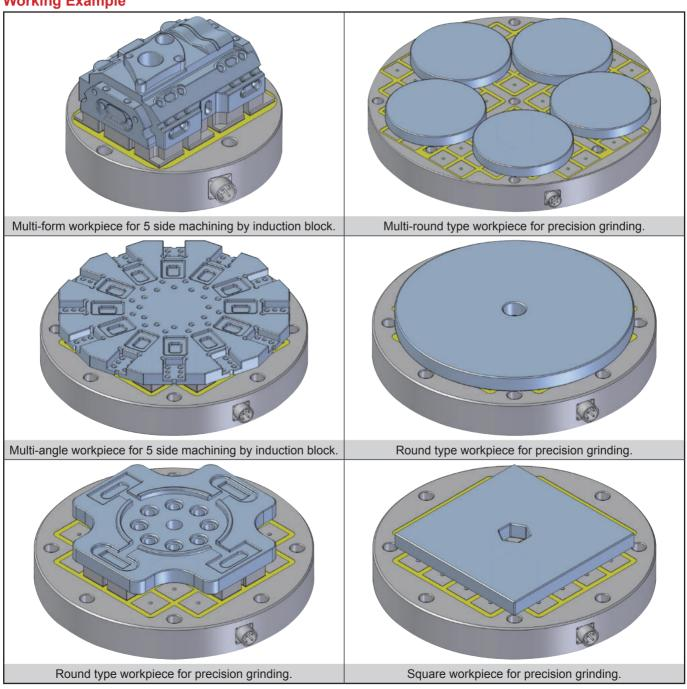
#### Features:

For Magnetization/Demagnetization connection, installed in the center of the rear of the EEPM Chuck can be turning freely while machining.

Model No.	Conduction	RPM
EEPM-RUC	Precious metal	0 ~ 3000 RPM
EEPM-V5F	Mercury	0 ~ 1200 RPM





#### **Working Example**




# **Electro-Permanent Magnetic Chuck EEPM-CIR & EEPM-CIRS Series**

Magnetic Workholding Suitable for use on Vertical Lathe, CNC 5 Axis Machining Center ...etc.

























# Electro-Permanent Magnetic Chuck EEPM-CIR & EEPM-CIRS Series





**Power that works.** Suitable for use on Vertical Lathe, CNC 5 Axis Machining Center ...etc.



















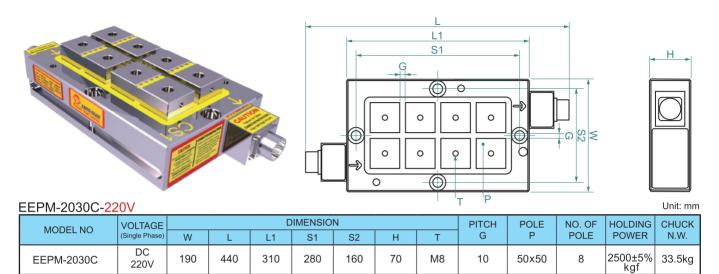
**Magnetic Workholding** 

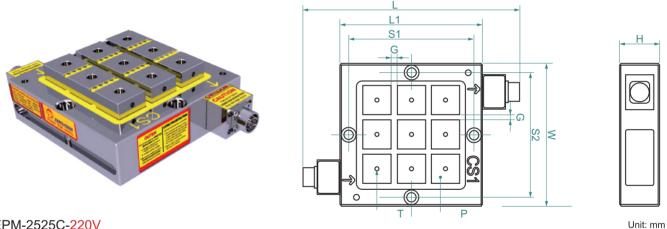
# **Electro-Permanent Magnetic Chuck-Connection Type EEPM-C Series**

Suitable for use on large Vertical Lathe, Double Column Machining Center and CNC Machining Center ...etc.



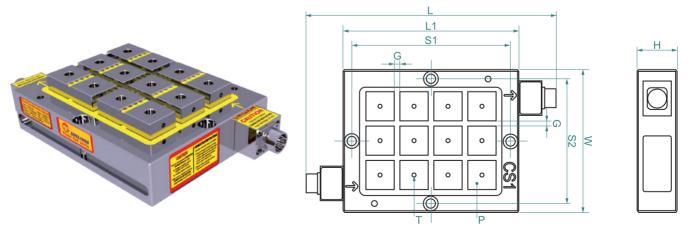
Patent Protected violators will be prosecuted: Patented Taiwan M419639, Taiwan M419639, Taiwan M447812, China 2238015, China 1653120, Japan 5465277, USA 8,905, 387, Korea 10-1458056, Italy 1414610





#### EEPM-2525C-220V

	LLI IVI LOLOO LL	.0 •												
MODEL NO	VOLTAGE			С	IMENSIO	N			PITCH	POLE	NO. OF	HOLDING	CHUCK	
	MODEL NO	(Single Phase)	W	L	L1	S1	S2	Н	Т	G	Р	POLE	POWER	N.W.
	EEPM-2525C	DC 220V	250	380	250	220	220	70	M8	10	50x50	9	2800±5%	35.0kg



#### EEPM-2530C-380V~440V

Unit: mm

_	LF W-2330C-300 V-440 V													
	MODEL NO	VOLTAGE			D	IMENSIOI	N			PITCH	POLE	NO. OF	HOLDING	CHUCK
	MODEL NO	(Single Phase)	W	L	L1	S1	S2	Η	Т	G	Р	POLE	POWER	N.W.
	EEPM-2530C	DC DC 380V~440V	250	440	310	280	220	70	M8	10	50x50	12	3750±5%	44.0kg

# Electro-Permanent Magnetic Chuck-Connection Type EEPM-C Series



**ARTH-CHAIN** Suitable for use on large Vertical Lathe, Double Column Machining Center that works. and CNC Machining Center ...etc.



#### Features:

- 1. Super power magnetic force 1250 kgf/100 cm (4 poles), can meet various machining process.
- 2. Structure of Electro-Permanent Magnetic Chuck, no electric power supply required to keep the chuck On, it could be used for long time and never get temperatures to affect the accuracy of workpiece.
- 3. Using innovation series and parallel connection modular system, EEPM-C provides a more economic solution to hold various size workpiece. Flexible units could be deployed with various quantities, locations, and distance to each other depending on customers' various workpiece shapes. Save time and cost during machining and increase the accuracy that makes the goods have higher quality and value.
- 4. According to the size of the workpiece point hold the workpiece, changing the magnetic fixture surface clamp the workpiece, 100% use of the chuck in an all-round way. Can reduce equipment costs and increase more profits.
- 5. Without any obstructed movement of cutters during machining. Can do 5-sides machining, drilling, tapping, grooving and forming can be done all in one cycle. This greatly enhances work efficiency, and reduces repeated positioning tolerances to achieve best machining accuracy.

#### How to choose:

According application requirement can choose EEPM-C Series as following steps:

- 1. Choose number of chucks according to Voltage and workpiece required.
- 2. Choose Chuck Controller.
- 3. Choose the Screw Size.
- 4. Choose the length of Chuck Connection Cables.
- 5. Choose the length of Power Cord.

Note: A maximum of 16 chucks can be connected to one controller. If the workpiece dimension requests more than 16 chucks please use two groups of chucks unit.





The controller EEPM-C4C can be control 1-16 chucks at the same time, and has the automatic detection whether the chuck cable is connection completed.

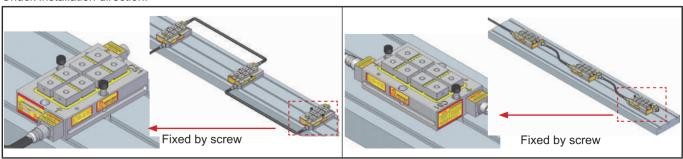
Unit: mm

MODEL NO	VOLTACE (Circle Phase)	DIMENSION				
MODEL NO	VOLTAGE (Single Phase)	L	W	Н		
EEPM-C4C	AC 220V / AC 380V~440V	370	220	125		

#### Standard accessories Screw Size

T-Slot	А	В	С	D	F	Thread
18	18 <sup>+0</sup> <sub>-0.3</sub>	20	11	28	32	5/8"-11
22	20 +0 -0.3	26	14	32	38	5/8"-11
28	26 <sup>+0</sup> <sub>-0.3</sub>	26	16	41	40	5/8"-11

#### Chuck installation direction:





# **Magnetic Workholding**


# **Electro-Permanent Magnetic Chuck-Connection Type EEPM-C Series**

Suitable for use on large Vertical Lathe, Double Column Machining Center and CNC Machining Center ...etc.



#### **Chuck Connection Cable**

#### Standard Accessories - (Iron Fle ible Conduit) Suitable for general machining.




#### Optional Accessories - (Stainless Steel Fle ible Conduit)

Suitable for long time heavy duty machining. With high toughness and high strength preventing iron chips cut off the wire.




MODEL NO	LENGTH
EEPM-CC05B	500mm
EEPM-CC10B	1000mm
EEPM-CC15B	1500mm

#### Standard Accessories-Induction soft Block



EEPM-CC15



1500mm

Relative magnetic force and EEPM-IB percentage table

MODEL NO.	Holding Power (Kgf)
EEPM-IB225B	82 %
EEPM-IB325B	68 %

## **Option Accessories-Sping Block EEPM-SP Series**



Fixed Block EEPM-SPF

#### Features:

- 1. Suitable for clamping on iron cast, irregular form and flexuous workpieces, it will not be out of shape of the workpiece after machining.
- 2. 3 Fixed Blocks is necessary for each workpiece clamping, it could be makes a basic surface for the workpiece touch to the Spring Blocks.
- 3. Elasticity: Each 2.5 mm for up and down.

Unit:mi					
MODEL NO.	L	W	Η		
EEPM-SP	48	48	30		
EEPM-SPF	50	50	32.5		

Relative magnetic force to Fixed block and Spring block:

MODEL NO.	Holding Power (Kgf)
Fixed Block	85 %
Spring Block	40 %

Spring	Block	EEPM-SP

#### **CONNECTION TABLE**

MODEL NO	EEF	PM-2030C 220	<b>V</b>	EEF	PM-2525C <mark>220</mark>	<b>V</b>	EEPM-	-2530C <mark>380V~</mark>	140V
CHUCK NOS.	HOLDING POWER OF EACH CHUCK	TOTAL HOLDING POWER kgf ±5%	CURRENT A MP	HOLDING POWER OF EACH CHUCK	TOTAL HOLDING POWER kgf ±5%	CURRENT A MP	HOLDING POWER OF EACH CHUCK	TOTAL HOLDING POWER kgf ±5%	CURRENT A MP
3		7500	7A	2800±5%	8400	7A		11250	8A
4		10000	9A		11200	9A		15000	10A
5		12500	11A		14000	10A		18750	12A
6		15000	12A		16800	11A	3750±5%	22500	13A
7		17500	14A		19600	12A		26250	16A
8		20000	16A		22400	14A		30000	18A
9		22500	17A		25200	15A		33750	19A
10	2500±5%	25000	19A		28000	17A		37500	21A
11	2300±3 /6	27500	20A	2000±3 /6	30800	19A		41250	23A
12		30000	22A		33600	20A		45000	25A
13		32500	24A		36400	22A		48750	27A
14		35000	26A		39200	23A		52500	29A
15		37500	27A		42000	24A		56250	30A
16		40000	29A		44800	26A		60000	33A
	If the work	piece dimensio	n reques	sts more tha	an 16 chucks, p	lease us	se two grou	ps of chuck uni	it.

#### Notice:

- 1. EEPM-C Series each voltage has two specifications can be choose.
- 2. Maximum distance required:

No. of EEPM-CS 3-4 Chucks		5-10 Chucks	11-16 Chucks		
Max. Distance Between Chucks	800 mm	1000 mm	1500 mm		

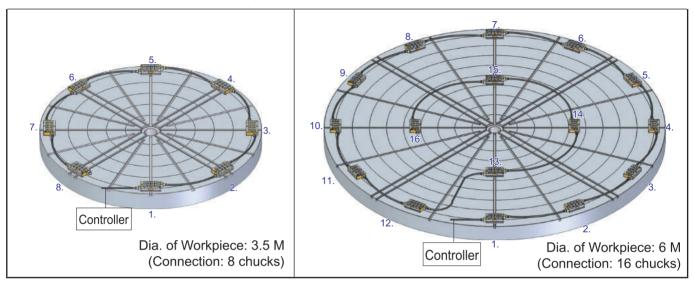
# Electro-Permanent Magnetic Chuck-Connection Type EEPM-C Series



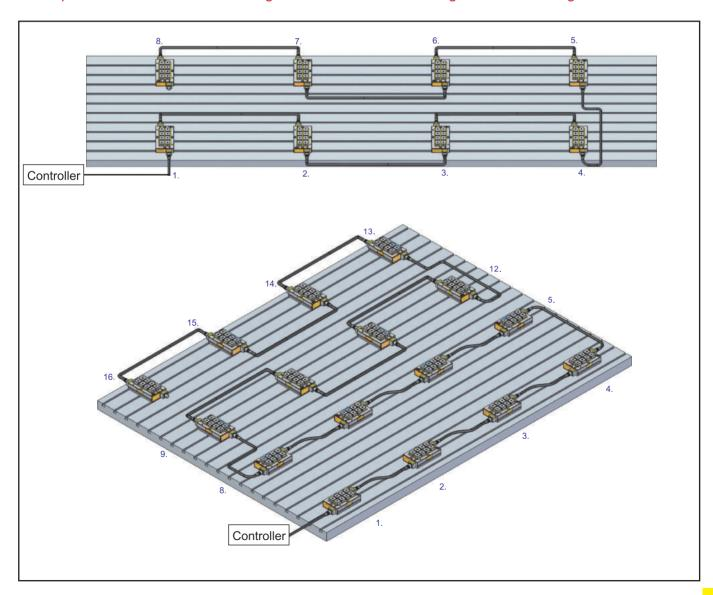
EARTH-CHAIN Suitable for use on large Vertical Lathe, Double Column Machining Center that works. and CNC Machining Center ...etc.



#### **Example of Vertical Lathe on Setting:**



# Example of Double Column Machining Center and CNC Machining Center on Setting



# Magnetic Workholding

# Electro-Permanent Magnetic Chuck-Connection Type EEPM-C Series

Suitable for use on large Vertical Lathe, Double Column Machining Center and CNC Machining Center ...etc.




















# **Electro-Permanent Magnetic Chuck-Connection Type EEPM-C Series**




EARTH-CHAIN Suitable for use on large Vertical Lathe, Double Column Machining Center and CNC Machining Center ...etc.




















# Custom-Made EEPM Chucks Custom-chucks built to your specification.



# Professional R & D team-Custom-Made is available

At present, the customized products have reached more than 50%. Earth-Chain pays attentions to the services to every customer, listening to customers and tailoring the requirements for customers.



R & D

**Customer Service** 

Quality Inspection

Precision Testing





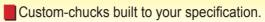









# **Custom-Made EEPM Chucks**



















# Mag Vise Magnetic Workholding

# **Electro-Permanent Magnetic Chuck EEPML Series**

Used on Linear Guideway high precision or high accuracy long strip workpiece drilling, grinding machining...etc. (Custom-made)



Patent Protected violators will be prosecuted: Patented Taiwan M415776, Taiwan M511830, China ZL 2013 2 0056033.9



#### Applications:

#### EEPM-08102WS Series

With Lower price suitable for large sizes of precision linear guideway or long strip workpiece.

#### EEPML-11-08102 Series

- 1. Suitable for small, medium and large of linear guideway high precision or long strip workpieces.
- 2. Using Induction block can be increased the precision of linear guideway grinding.

#### EEPML-11-08102-1 Series

- 1. Induction block is changeable, can be using for small, medium and large of linear guideway high precision or long strip workpieces.
- 2. Custom-made of induction block is available.

#### EEPML-15-15102 Series

- 1. Suitable for small, medium and large of linear guideway high precision or long strip workpieces.
- 2. Using Induction block can be increased the precision of linear guideway grinding.

Unit:mm

MODEL NO.	DIMENSION L X W X H	NO. OF POLE	TOTAL HOLDING POWER kgf ± 5%	CHUCK N.W.	VOLTAGE (Single Phase)	CURRENT AMP	CONTROLLER (included)	VOLTAGE (Single Phase)	CURRENT	CONTROLLER (included)
EEPM-08102WS	1020X130X80	14	3150	60kg		20A	C1	AC	10A	C1
EEPML-11-08102	1020X130X88	14	2275	65kg	AC	20A	C1	380V	10A	C1
EEPML-11-08102-1	1020X130X88	14	2275	63kg	220V	20A	C1	₹	10A	C1
EEPML-15-15102	1020X200X88	28	4550	101kg		33A	C1	440V	15A	C1



# **Electro-Permanent Magnetic Chuck EEPML Series**

Used on Linear Guideway high precision or high accuracy long strip workpiece drilling, grinding machining...etc. (Custom-made)



#### Features:

- 1. Structure of Electro-Permanent Magnetic Chuck, 1-3 seconds control for power ON & OFF. No electric power supply required to keep the chuck ON.
- 2. EEPM Chucks can be connected and one controller can be control muti-EEPM Chucks.
- 3. Linear guideway/ Long strip workpieces:

Can be fully clamped by magnetic chuck and increased grinding accuracy.

4. It could be used for long time and never get temperatures to affect the accuracy of workpieces.


















# **Magnetic Workholding**

# **Electro-Permanent Magnetic Chuck EEPM-PIM Series**



Quick Mold Change Systems for Plastic Injection Machine




- 1. Safety Electro-Permanent Magnetic design, no power supply to keep the magnetic chuck ON.
  - Safety in case of power failure. Magnetic power 4~5 times safety factor.
  - Rare-earth material bear up to max. 120°C.
- 2. Humanity Proximity.
  - · IC safety device.
- 3. Quickly Reduce 70% mold setting time significantly.
  - Shorten delivery time.
- 4. Flexibility Low cost and high quality.
  - · Apply to any kinds of shapes mold.
- 5. Economic Low labor cost.
  - Low mold repair cost.
  - Less than 1 KW power consuming.
  - Low maintenance cost.
- 6. Improved Improve machine mold size capacity.
  - · Improve machine shifts rotate.
  - Improve quick production demand.
  - Improve production quality
  - Improve strength and parallelism of machine movable/stationary plates and frame.



## **Electro-Permanent Magnetic Chuck EEPM-PIM Series**

Quick Mold Change Systems for Plastic Injection Machine



#### Custom-made



#### Features:

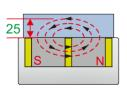
- 1. Electro-Permanent Magnetic system: 2~10 seconds control for power ON & OFF. No power supply required to keep the magnetic chuck on, Safety in case of power failure. Never get temperatures and deformation mold.
- 2. Magnetic force depends on the mold needs, with 3 sizes pole can choose.
- 3. Magnetic chuck is dual poles (N/S poles), no magnetize machine frame and equipment relative parts.
- 4. The clamping force is distributed consistently along the whole mold surface reduce product burs and increase mold duration.
- 5. Reduce 70% mold setting time significantly, increase machine shifts, shorten lead times and increase production capacity.
- 6. Improve the strength and parallelism of machine movable/ stationary plate and machine frame.
- 7. Increase 20% clamping area, without fixture plate enhancing the performance of the mold.
- 8. Can be used with a working temperature up to 120°C, higher product safety.
- 9. No oil working environment, stable quality, applying for high working specification of germfree/dustfree.



## Pole Specification (Height of magnetic field)

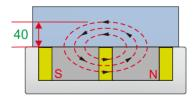
EEPM-PIM designed for different mold thickness. Specify the mold to be Large, Medium and Small sizes, make 3 poles size. Different pole sizes have different magnetic field height to ensure mold clamping safety.

For Small mold



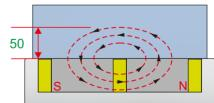
**EEPM-PIM Series** 

For Medium mold



**EEPM-PIM-D Series** 

For Large mold



**EEPM-PIM-E Series** 

Unit: mm

Model No.	Pole Size	Chuck height	Magnetic field height	Magnetic Force (kgf/ 4 poles)
EEPM-PIM Series	50x50	35 ~ 60	25	1200 ±5%
EEPM-PIM-D Series	70x70	70	40	2800 ±5%
EEPM-PIM-E Series	92x92	80	50	4800 ±5%

## **Magnetic Workholding**

# **Electro-Permanent Magnetic Chuck EEPM-PIM Series**

Quick Mold Change Systems for Plastic Injection Machine

#### Human Machine Interface controller upcoming

Human Machine Interface touch screen system, feedback operation status from screen page, and the devices could be drived by pre-set program and parameter. Create new policy of





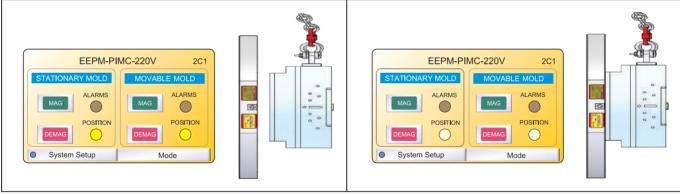


#### Proximity Sensor Device (Mold clamping detective system)

EEPM-PIM control system built-in IC security detection devices to ensure 100% magnetization when Magnetic Lamp lights on. Install Proximity sensor on the chuck, by detecting lamp shows up the clamping status of the mold, to warn the operator if the mold is completely attached, to avoid holding false happens.

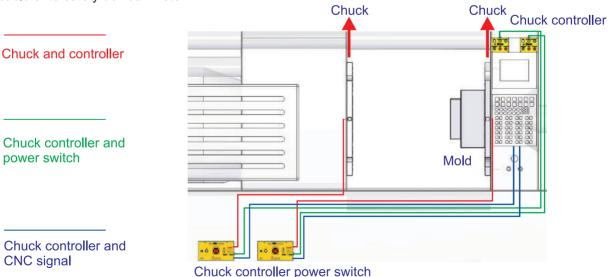
When proximity sensor lamp ON, unable magnetizing process.

When proximity sensor lamp OFF, conduct magnetizing process.




#### IC Controller (Safety device)

To ensure operator's safety, EEPM-PIM adds safety device to ensure all set-up process then injection machine starts to production process. Set-up process includes complete mold clamping, complete magnetization, plug chuck cable onto safety device ... etc.







# **Electro-Permanent Magnetic Chuck EEPM-PIM Series**




Quick Mold Change Systems for Plastic Injection Machine

















# **Electro-Magnet ECM Series**














ECM-30



ECM-40



ECM-50



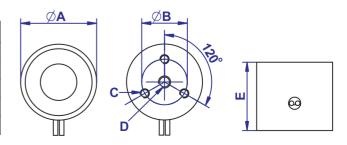
**ECM-60** 

Light weight Powerful High Safety Low Price Easy assembly



Suitable for automated production line including robotic arm, medical, machine, laboratory equipment and other automatic processing production line materials or product transport applications.


Unit; mı						
MODEL NO.	Α	В	С	D	Е	MAGNETIC FORCE
ECM-25	32	15	М3	M4	22.5	15 kgf±5%
ECM-30	32	18	М3	M5	24.5	25 kgf±5%
ECM-40	42	26	M4	M5	30.5	60 kgf±5%
ECM-50	52	34	M4	M5	34.5	90 kgf±5%
ECM-60	65	40	M5	M8	38.5	160 kgf±5%





## Electro-Permanent Magnetic Chuck for Automatic Robotic Arm EPSM Series

Suitable for Automatic Robotic Arm clamping



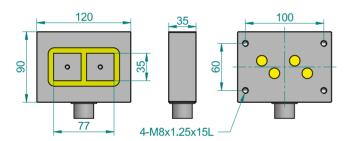


Suitable for automated production line including robotic arm, medical, machine, laboratory equipment and other automatic processing production line materials or product transport applications.

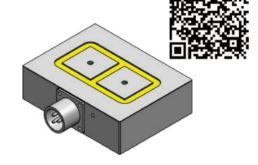
#### Features:

- 1. Electro-Permanent Magnetic Chuck made by "Neodymium" magnet. One second control for power ON & OFF. No electric power supply required to keep magnetic chuck ON.
- 2. The workpiece will not fall due to power failure or abnormal status during the automatic transportation.
- 3. Built-in intelligent IC signal feedback device can be pre-edited program drive integration of other connected device to reduce the manpower time and operational complexity for future industrial applications.

4. Can be used various types of induction block for different workpieces Transportation.

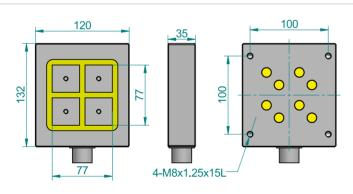


Unit:mm

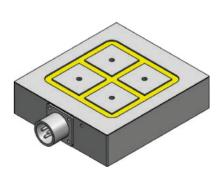


NO. OF POLE: 2 TOTAL HOLDING POWER: 290±5% kgf

EPSM-0912A-220V

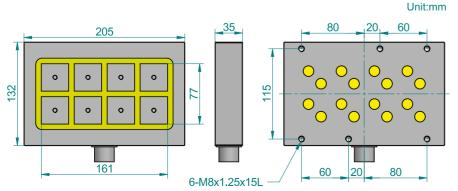


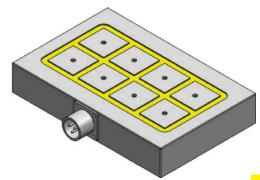
Unit:mm



NO. OF POLE:4 TOTAL HOLDING POWER: 580±5% kgf

EPSM-1312A-220V






#### **Magnetic Workholding**

## **Permanent Magnetic Clamping Block ECB Series**

Suitable for medium & large workpiece. (Can do 5 sides machining).





0366170, / Germany 20 2004 009 776.1 / China L2004 2 0067865.1

# ECB-050: 4 pcs ECB-120: 2 pcs Induction soft block 1 set Clamping Jaw Handle 1 set Guide key 2 pcs Stopping plate 1 set Switch connector 1 set

Standard Accessories

#### Features:

- 1. The all new model Magnetic Clamping Block ECB Series are a new sense of clamping way for metal working on CNC Machining Center and Milling Machine in quick clamp workpieces.
- 2. Free to set up position, numbers and distance of Magnetic Clamping Block according to the size of workpiece.
- 3. The ECB Series including changeable Induction Soft Block. It can be revised the surface to be 100% accuracy on the machine for clamp workpieces. Can be also cutting, drilling, tapping and slotting directly to the Induction Soft Block during machining workpiece. Multi-function of Induction Soft Block, the user can make it by themselves according to workpiece required.
- 4. Two machining circle for finish workpiece machining, increase a lot of machining efficiency and achieve accuracy required.

#### **Applications:**

- Most suitable for medium and large size of workpiece machining on milling machine and CNC machining center
- 2. Minimum size of workpiece required as bigger than an area of two Magnetic Clamping Blocks.

3. The Magnetic Clamping Blocks are not suitable for

small workpiece clamping.



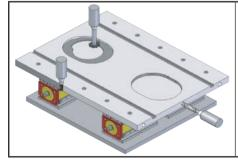


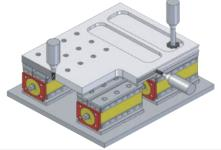
#### Note:

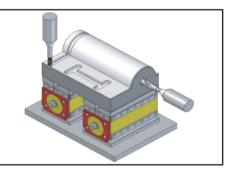
- 1. Please always make sure the Switch was in ON position before machining.
- 2. The Magnetic Clamping Blocks are not suitable for non-magnetic material, such as brass, copper, aluminum and stainless steel, etc.
- 3. The principle of Magnetic Clamping Blocks is magnetism of N. S. poles, so please always put the workpiece between N. S. poles.

  (The middle of top clamping range)

#### **Working Example**







MODEL NO	HOLDING POWER	MINIMUM THICKNESS OF WORKPIECE REQUIRED	G	G= +0 - 0.03	Н	H= +0 - 0.03	N.W.
ECB-210	2100kgf±5%	30	115		134		36kg
ECB-120	1200kgf±5%	20	92.5	Accuracy control	108	Accuracy control	18kg
ECB-075	750kgf±5%	15	85	required	78	required	9.5kg
ECB-050	500kgf±5%	15	61		78		7kg

Continual to next page.

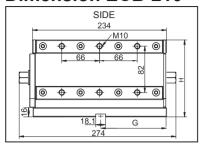


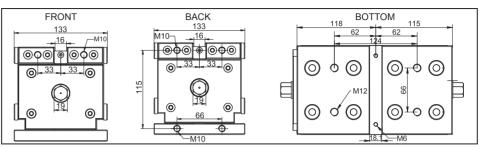
# **Permanent Magnetic Clamping Block ECB Series**



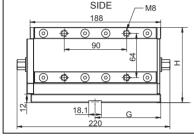
Suitable for medium & large workpiece. (Can do 5 sides machining).

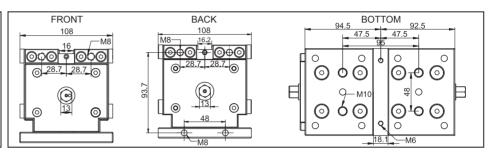
## **Dimension ECB-210**



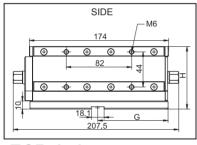


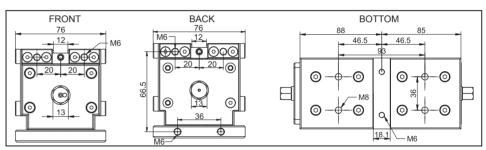
## **ECB-120**



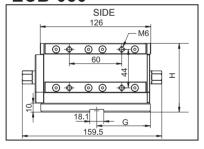


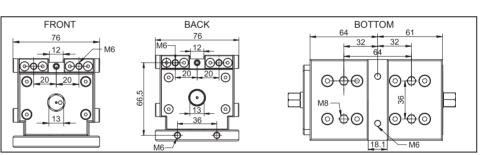
## **ECB-075**



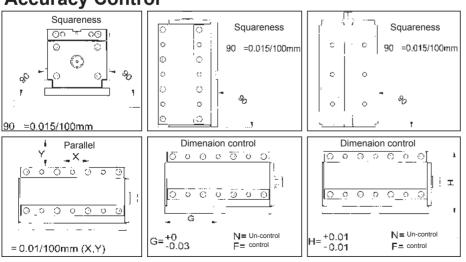


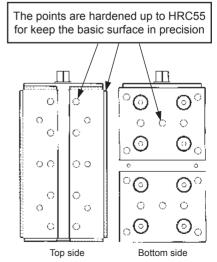
# **ECB-050**





# **Accuracy Control**






# **Permanent Magnetic Clamping Block ECB Series**

# **Magnetic Workholding**

Suitable for medium & large workpiece. (Can do 5 sides machining).



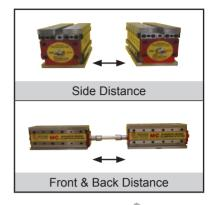
Customer can be makes switch connector by standard hexagon steel bar themselves for depends on length required. The dimension of hexagon bar required as ECB-210 --- 19mm,

ECB-120, 075, 050 --- 13mm.

Maximum & Minimum distance required

Unit:mm
---------

MODE	EL NO	ECB-210	ECB-120	ECB-075	ECB-050
SIDE DISTANCE	Min.	100	60	25	25
	Max.	1000	600	400	400
FRONT & BACK DISTANCE	Min.	70	40	40	40
	Max.	500	300	200	200



## **Special made Induction Block:**

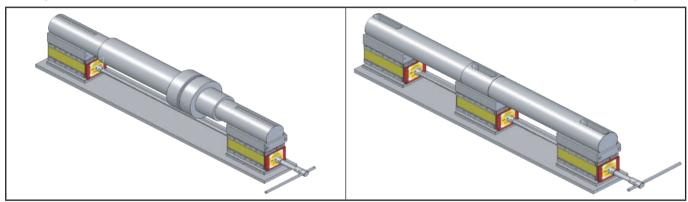
Customer can makes special induction block themselves for depends on the workpiece and application required.

(The material of induction block required as general and low carbon steel)





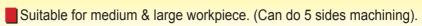
#### **Example**







# **Permanent Magnetic Clamping Block ECB Series**





















# **Permanent Magnetic Clamping Block ECB Series**

**Magnetic Workholding** 

Suitable for medium & large workpiece. (Can do 5 sides machining).
















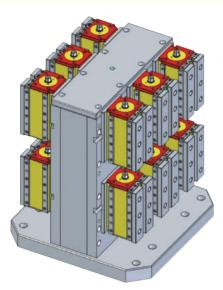


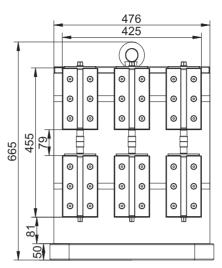


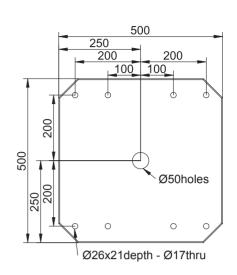
# **Permanent Magnetic Clamping Block ECB-120V12 Series**



Suitable for use on CNC Horizontal Machining Center.







#### **Features & Applications:**

- 1. Each 6pcs of ECB-120 magnetic clamping block on 2 working face, each of 7200 kgf ±5% (1200kgfx6) holding power, can be clamping 2 big workpieces for machining at same time.
- 2. Customer can makes and assemble any type of clamping device themselves by ECB series for depends on workpieces required.
- 3. Suitable for use on CNC Horizontal Machining Center. (can do 5 sides machining.)

